CONTENTS

SI.No.	TITLE		PAGE NO.		
1.	About the F	About the Revised Syllabus			
2.	DOEACC S	Society & DOEACC Scheme	2		
3.	DOEACC '	O' Level Course	3		
4.	Practical &	Project	4		
5.	Credit Sche	eme for DOEACC 'O' Level Course	5		
6.	Examinatio	n Pattern	6		
7.	Parity table	between Revision II (w.e.f. July 99), Revision III			
	(w.e.f Jan.,	2003) and Revision IV (w.e.f Jan., 2010) of			
	DOEACC S	Syllabus	11		
8.	Detailed Sy	vllabus			
	M1-R4	IT Tools and Business Systems	12		
	M2-R4	Internet Technology and Web Design	31		
	M3-R4	Programming and Problem Solving			
	NIEL	through 'C' language	48		
morn e	M4.2-R4	Introduction to Multimedia	64		
National I	nstitute Of Ele	ctronics & Information Technology, New Delhi	1		
	NOTE: DOE	EACC IS NOW N.I.E.L.I.T.			

ABOUT THE REVISED SYLLABUS

The third revised version of DOEACC syllabus came into effect in July 2003 examinations. There have been many advancements in Information Technology and consequent changes in needs of the industry in respect of which the syllabus was required to be updated.

This document presents the fourth revised version of DOEACC syllabus which becomes effective for teaching with immediate effect. This 'O' Level syllabus is designed to facilitate students in the development of concept based approach for problem solving using IT as a tool. The self learning approach is built into the syllabus, thereby training the candidates to update themselves on the changing technologies in their area of work. The 'O' Level syllabus has been designed to produce Junior Programmers, EDP Assistants / Web Designers / lab demonstrators etc. equipped with latest knowledge and skills.

DOEACC SOCIETY IS NOW NIELIT

DOEACC Society is an autonomous scientific society of the Department of Information Technology, Ministry of Communications & Information Technology, Govt. of India. The Society is registered under the Societies Registration Act, 1860. DOEACC Society is the only professional examination body in India, which accredits institutes / organizations for conducting particular course, specializing in the nonformal sector of IT education.

The office of the Society is situated at Electronics Niketan, 6, CGO Complex, New Delhi – 110 003 and number of counseling centres are situated in important cities in the country.

DOEACC is envisioned to be a premier knowledge institution pursuing human resource development activities in areas of Information Technology, Electronics and Communication Technology (IECT).

DOEACC's holistic quality policy entails offering its courses through painstakingly screened accredited institutes to ensure seriousness at both the institute and individual level. The Society has its twelve centers at 20 locations namely Agartala, Aizawl, Aurangabad, Calicut (with Southern Regional Office at Pudukkotai, Tamilnadu), Gorakhpur (with eastern Regional Office at Patna, Bihar), Imphal, Kohima/Chuchuyamlang, Kolkata, Srinagar/Jammu, Shillong, Tezpur/Guwahati, Chandigarh (Branches at New Delhi, Shimla, Lucknow). Two more DOEACC Centres at Chennai, Tamilnadu and Gangtok, Sikkim are being setup. These Centres provide quality education & training programmes in Information, Electronic Design and related technologies/areas on long term and short term basis.

DOEACC SCHEME

DOEACC is a joint Scheme of the Ministry of Communications & Information Technology, Department of Information Technology (erstwhile Department of Electronics) and All India Council for Technical Education (AICTE), Govt. of India.

Objective of the Scheme

The objective of the Scheme is to generate qualified manpower in the area of Information Technology (IT) at the national level, by utilizing the facilities and infrastructure available with the institutions/organizations in the non-formal sector. The Society is managed and administered by a Governing Council which consists of eminent academicians and professionals from IT industry. Minister for Communications & Information Technology, Govt. of India, is the Chairman of the Governing Council of the Society. The Executive Director is the Chief Executive Officer of the Society and manages day to day affairs of the Society. Manifold functions of the DOEACC Scheme are:

Accreditation
Registration and
Examination

DOEACC 'O' LEVEL COURSE

Objective of the 'O' Level Course

The objective of the course is to enable a student to acquire the knowledge pertaining to fundamentals of Information Technology (IT Tools and Business Systems, Internet Technology and Web design, Programming and Problem Solving through 'C' Language, Application of .NET Technology, Introduction to Multimedia, Introduction to ICT Resources, a Practical and Project Work).

In order to serve the IT industry better, the DOEACC 'O' Level course has been designed to develop the basic skills for the above.

The career options available to a DOEACC 'O' level qualifiers are:

Junior Programmer EDP Assistant Web Designer Lab Demonstrator

DOEACC 'O' Level Course consists of four theory modules (three compulsory modules and one elective module), one Practical and one Project. The structure of the 'O' Level syllabus is indicated below:-

DOEACC 'O' LEVEL COURSE STRUCTURE

The structure of the 'O' Level course is:

Paper Code	Subject
M1-R4	IT Tools and Business System
M2-R4	Internet Technology and Web Design
M3-R4	Programming and Problem Solving Through 'C' Language
M4-R4	Elective: (One Module out of the following three modules to be chosen)

M4.1-R4	Application of .NET Technology
M4.2-R4	Introduction to Multimedia
M4.3-R4	Introduction to ICT Resources

PR Practical (Based on M1, M2, M3, M4 module syllabus)

PJ Project

Duration of the Course

Minimum duration of the 'O' Level course is **One Year**.

PRACTICAL

The students have to devote half of the total time allotted to each module of the course for the practical session. Practical assignments have been worked out for each theory module. The Practical examination will be based on the syllabi M1-R4, M2-R4, M3-R4 and M4-R4 modules of 'O' Level course.

PROJECT

DOEACC curriculum has a project as an important component of 'O' Level course. The Project is carried out by the student under guidance and support of faculty and management of the respective Institute / Organization. It is felt that such a project provides an opportunity to the student to apply his / her knowledge and skills to real life problems (including oral and written communication skills), and as such the project should be given utmost importance and priority both by the students as well as institution faculty / management in respect of its identification, planning and implementation.

Objective of the Project

The aim of the project is to give the students an additional hand-on experience in solving a real life problem by applying knowledge and skills gained on completion of theory papers in a course at a given Level. It provides an occasion for students to develop written and communication skills, Project also helps the students to realize the importance of resource and time management, ownership of task towards deliverables, innovation and efficiency in task management apart from presentation skills. It also provides a good opportunity for students to build, enhance and sustain high levels of professional conduct and performance and evolves a problem solver frame of mind in the students. It is also felt that taking up the project by a student prepares him for a job in industry and elsewhere.

O Level project submission

The Project should be original, of real life value and not copies from existing material from any other source and a certificate to this effect duly countersigned by the Supervisor will be submitted to the DOEACC Society.

At O Level, no marks are assigned to the Project. However, the candidates are expected to carry out a project successfully and submit certificate in the prescribed format from the head of the institute running the accredited course or the

organization of which the candidate is an employee. Performa of the Project Completion Certificate is given below;

Proforma of the Project Completion Certificate

This is to certify that the	Project	work	done	at	Advance	Ins	stitute of	Info	rma	tion 8
Computer Technology	by Mr.	/Ms						_ (DOI	EACC
Registration No.)	in p	artial	ful	fillment	of	DOEAC	C	O'	Leve
Examination has been fou	und satis	facto	ry.							

This report has not been submitted for any other examination and does not form part of any other course undergone by the candidate.

It is further certifies that he / she has appeared in all the four modules of DOEACC 'O' Level examination.

Signature
Name:
(By head of the institution with PROV
No. /FULL No.) or
by
Head of the Organization / Division
Name of the Organization:
Address:



CREDIT SCHEME FOR DOEACC 'O' LEVEL COURSE

Introduction

A credit system based on the AICTE norms has been introduced for indicating the efforts required to pass a specific level of course under the DOEACC Scheme. Award of credit to a student will facilitate measurement/comparison of study hours including Theory Lectures, Tutorials and Practical Assignments put in a given module/paper/subject under the Scheme with similar course in IT in India and abroad. This will also facilitate other Universities/ Apex Accrediting bodies to consider academic and professional equivalence of DOEACC courses. This will also help students/organizations to transfer credits from DOEACC to other academic bodies and vice-versa for ensuring continuing education. Following table gives the no. of hours of Lectures/Tutorials and Practicals per week to be attended and the credits earned by the student:-

Calculation of Credits

'O'	Level
U	Levei

O Level	Subject	L*	T/P**	No. of Credits+
M1-R4	IT Tools and Business System	3	3	5

M2-R4	Internet Technology and Web			
	Design	3	3	5
M3-R4	Programming and Problem Solving			
	Through 'C' Language	3	3	5

M4-R4 Elective (One out of the following three subjects to be chosen)

M4.1-R4	Application of .NET Technology	3	3	5
M4.2-R4	Introduction to Multimedia	3	3	5
M4.3-R4	I.3-R4 Introduction to ICT Resources		3	5
	Total Credit	(for 4 p	papers)	20

*L : No. of Lecture hours per week

**T/P : No. of Tutorial/Practical hours per week

+Credits = L + (T+P)/2

Notes

One credit is defined as one hour of lecture of 2 hrs. of tutorials/practical every week for one semester consisting of 20 weeks.

Total No. of credits earned in a module is calculated using AICTE FORMULA (as applicable to Under Graduate Courses in IT namely

C=L + (T+P)/2 where L, T and P indicate no. of hours per week for Lectures, Tutorials and Practical.

The credit scheme was implemented from July, 2003 examinations.

Fractions in Credits have been rounded to nearest integer.

EXAMINATION PATTERN

The theory examination for each module under the fourth revised syllabus would be for duration of three hours and the total marks for each subject would be 100. One Practical examination of three hours duration and 100 marks. The first examination with the revised syllabus will be held in July 2010, for which teaching will commence with immediate effect.

Dates for the various activities connected with examinations will be announced on DOEACC website, well in advance of the examinations.

Laboratory/ Practical work will be conducted at Institutions / organizations, which are running the course. The Society will be responsible for holding the examination for theory and practical both for the students from Accredited Centers and student at large.

Pass Percentage

To qualify for a pass in a module, a candidate must have obtained at least 50% in each theory and practical examination.

The marks will be translated into grades, while communicating results to the candidates. The gradation structure is as below:-

Pass percentage	Grade
Failed (<50)	F
50%-54%	D
55%-64%	С
65%-74%	В
75%-84%	Α
85% and over	S

Award of Certificates

The students would be eligible for the award of 'O' Level Certificate on successfully qualifying the Theory Examinations of all modules, Practical Examination and the Project. The 'O' Level Certificate is recognized as equivalent to Foundation Level Course by the Government of India for the purpose of employment vide Notification No. 43 & 49 dated 1st March, 1995 and 10th April, 1996 respectively issued by the Ministry of HRD, Government of India.

Registration

Registration is a pre-requisite for appearing in DOEACC examinations. A candidate can register at only one Level at a time to appear for the examination. Registration is only for candidates and not for institutes. Registration forms are available from the DOEACC Society free of cost and also can be downloaded from the website. The eligibility criteria for registration at 'O' Level is as follows:

Students from Institutes conducting accredited courses:

10+2 or ITI Certificate (One Year) after class 10 followed in each case, by an accredited 'O' Level course.

Or

Successful completion of the second year of a Government recognized polytechnic engineering diploma course after class 10, followed by an accredited 'O' Level course concurrently during the third year of the said polytechnic engineering diploma course. The 'O' level certificate will be awarded only after successful completion of the polytechnic engineering diploma.

Or

A pass in the NCVT-DP&CS (data Preparation & Computer Software) Examination, conducted by DGE&T(Govt. of India)

For getting registered, a candidate fulfilling the eligibility criteria should apply in the prescribed form with a photograph affixed thereon attested by a gazetted Officer/Panchayat/Bank Officer/ Centre Manager of the institute where the candidate has undergone the accredited course. The Registration application should be submitted along with attested photocopy of the certificate of highest educational qualification attained by the candidate, copy of relevant job experience certificate (in case of direct candidate) and Demand Draft drawn in favour of 'DOEACC Society' payable at New Delhi for the prescribed amount of Registration fee. Registration fee once paid is not reimbursable or adjustable against any other payment.

Registration application can be submitted throughout the year, however cut off dates are specified for submitting Registration applications for each examinations for the convenience of processing and allotting Registration Numbers.

Level Cut off Dates

January Exams July Exams

O Level Preceding 30th June Preceding 31st December

Accredited Institutes are allowed to submit the Registration Application Form of their candidates one month beyond the cut off dates.

Auto-upgradation:

The candidates successfully completing all papers (Theory as well as Practical) of a particular Level in a particular Examination and wish to appear in the next Examination for immediate higher Level are exempted from the above cut off dates. Such candidates can fill up examinations Form and Registration Forms for higher Levels subject to following conditions:-

Registration fee is not mixed/combined with Examination fee and is paid through a separate Demand Draft.

The facility is available to the candidates appearing through Accredited Institutes and not for direct applicants. However the facility is available to a candidate who might have completed lower level as a direct candidate and wishing to appear for immediate higher level through Accredited Institutes.

The facility is also not available to the candidates those who might be appearing through Accredited institute but have cleared lower level prior to the preceding exam (e.g. if a candidate has passed 'O' Level Exam in Jan, 2010 he would be eligible for this facility in case he wishes to appear for 'A' Level Examinations in July, 2010 through Accredited Institute. If, however, he had passed 'O' Level prior to Jan., 2010 Exams, this facility would not be available to him).

This facility would also not be available to the candidate opting for Level jumping (e.g. from 'O' to 'B' or 'A' to 'C' Levels).

Once registered at a particular level, the registration is valid for ten consecutive examinations for 'O' Level, reckoned from the specific examination as indicated in the Registration allocation letter issued to the candidates.

Registration, by itself, does not entitle a candidate to appear for an examination at the Level concerned, unless all conditions, stipulated in the examination application form, and in any other notification, relevant to the examination are fulfilled by the candidate.

Re-registration:

Candidates who are not able to clear the level within the validity period of initial registration, are allowed to re-register for once, at the same level for another full term i.e. **5 years** to clear the left over papers by submitting filled in Registration application and full Registration fee within one year of the expiry of the validity period of existing Registration.

PRACTICAL EXAMINATION SCHEME

No of Practical Examination : One

Duration of Practical :Three hour duration including viva-voce

: 100 = 80(Practical) + 20(Viva Voce)

Examination Max. Marks

Grading :Marks obtained by the students will be

translated into the Grades as per the

structure given above.

The Practical Examination will be conducted by the Society in reputed Institutions for all candidates. The institutes are obliged to facilitate the conduct of Practical Examinations and arrange infrastructure, support of its faculty and staff for the conduct of Practical Examination at their Centre.

PARITY TABLE BETWEEN REVISION II (w.e.f July 1999), REVISION III (w.e.f January 2003) and REVISION IV (w.e.f January 2010) of DOEACC Syllabus ('O' LEVEL)

	Revision II	Revision III		Revision IV	
CODE	MODULES	CODE	MODULES	CODE	MODULES
M1	Elective I (one subject out of M1.1/M1.2/M1.3 is to be chosen)				
M1.1	Information Technology	M1-R3	IT Tools and Applications	M1-R4	IT Tools and Business System
M1.2	Internet and Web page Designing	M3-R3	Internet and Web Design	M2-R4	Internet Technology and Web Design
M1.3	Client Server Computing		No Equivalence	M1-R4	IT Tools and Business System
M2	Personal Computer Software	M1-R3	IT Tools and Applications	M1-R4	IT Tools and Business System
M3	Elective II (one subject out of M3.1/M3.2/M3.3 is to be chosen)				
M3.1	Business Systems	M2-R3	Business Systems	M1-R4	IT Tools and Business System
M3.2	Desk Top Publishing & Presentation Graphics		No Equivalence	M2-R4	Internet Technology and Web Design
M3.3	Computerized Financial Accounting		No Equivalence	M1-R4	IT Tools and Business System
M4	Elective III (one subject out of M4.1/M4.2/M4.3 is to be chosen)				4
M4.1	Programming and Problem Solving through 'C' Language	M4.1- R3	Programming and Problem solving through 'C' Language	M3-R4	Programming and Problem Solving through 'C' Language
M4.2	Programming and Problem Solving through COBOL	ormation	No equivalent	M3-R4	Programming and Problem Solving through 'C' Language
M4.3	Programming in Visual Basic	M4.2- R3	Programming through Visual Basic	M3-R4	Programming and Problem Solving through 'C' Language

The above table shows the equivalence between the modules of old syllabus (Revision II & III) and the new syllabus (Revision IV).

Candidates would not be allowed to appear in the equivalent papers of the Revision IV (new syllabis), if they have already passed the relevant papers in earlier revision.

Candidates would have to pass a total of 4 papers and one practical in order to qualify 'O' Level in Revision IV syllabus.

Candidates would be allowed exemption in equal number of papers which they have passed in Revision II or Revision III (old syllabus) and which have no equivalence in the Revision IV (New Syllabus). In case of elective papers, candidates would be exempted in that module which includes these electives, e.g. (i) if a candidate has cleared M1.1-R2 / M1-R3 then he will be exempted module 1 of Revision IV syllabus (ii) if a candidate has cleared M3.3 and M1-R3 then he will be exempted from module 1 and any other module of his choice of the Revision IV syllabus. (iii) if a candidate has cleared M4.2 / M4.1-R3 then he will be exempted from module 3 of the Revision IV syllabus.

M1-R4: IT TOOLS AND BUSINESS SYSTEMS

Objective of the Course

The goal of this course is to present overview of IT tools used in day to day use of computers and data base operations. The Course has been designed to provide knowledge on various hardware and software components of computer, operating system, various packages used for different applications, data base concepts & operations and various issues related to IT and application of IT.

At the end of the course the students will be able to:-

Acquire the foundation level knowledge required to understand computer and its operations.

Understand the hardware and software components of the computer.

Understand the basic concept of operating system and get knowledge about various different operating systems.

Understand to use the packages of word processing, spread sheet and presentation in detail.

Understand various data base concepts and operations.

Understand the issues related to IT and IT applications.

Outline of Course

S. No.	Topic		Minim	um number of hours
1.	Computer Appreciation	विद्यागिकी संस्थान, नर्	Green	04
2.	Computer Organization	nformation Technology	Mani Dell	06
2. 3.	Operating System	mormation recimology,	Hew Dell	13
4.	Word Processing	(0)	rany.	06
5.	Spreadsheet Package			09
6.	Presentation Package			05
7.	Data Base Operations			13
8.	Information Technology a	nd Society		04
		Lectures Practical/Tutorials	= =	60 60
		Total	=	120

Detailed Syllabus

1. Computer Appreciation

04Hrs.

Characteristics of Computers, Input, Output, Storage units, CPU, Computer System, Binary number system, Binary to Decimal Conversion, Decimal to Binary Conversion, ASCII Code, Unicode.

2. Computer Organization

06 Hrs.

Central Processing Unit - Processor Speed, Cache, Memory, RAM, ROM, Booting, Memory- Secondary Storage Devices: Floppy and Hard Disks, Optical Disks CD-ROM, DVD, Mass Storage Devices: USB thumb drive. Managing disk Partitions, File System Input Devices - Keyboard, Mouse, joystick, Scanner, web cam, Output Devices- Monitors, Printers — Dot matrix, inkjet, laser, Multimedia- What is Multimedia, Text, Graphics, Animation, Audio, Images, Video; Multimedia Application in Education, Entertainment, Marketing. Names of common multimedia file formats, Computer Software- Relationship between Hardware and Software; System Software, Application Software, Compiler, names of some high level languages, free domain software.

3. Operating System

13 Hrs.

Microsoft Windows- An overview of different versions of Windows, Basic Windows elements, File management through Windows. Using essential accessories: System tools – Disk cleanup, Disk defragmenter, Entertainment, Games, Calculator, Imaging – Fax, Notepad, Paint, WordPad. Command Prompt- Directory navigation, path setting, creating and using batch files. Drives, files, directories, directory structure. Application Management: Installing, uninstalling, Running applications. Linux- An overview of Linux, Basic Linux elements: System Features, Software Features, File Structure, File handling in Linux: H/W, S/W requirements, Preliminary steps before installation, specifics on Hard drive repartitioning and booting a Linux system.

4. Word Processing

06 Hrs.

Word processing concepts: saving, closing, Opening an existing document, Selecting text, Editing text, Finding and replacing text, printing documents, Creating and Printing Merged Documents, Character and Paragraph Formatting, Page Design and Layout.

Editing and Profiling Tools: Checking and correcting spellings. Handling Graphics, Creating Tables and Charts, Document Templates and Wizards.

5. Spreadsheet Package Parkage & Information Technology, New Delhi

09 Hrs.

Spreadsheet Concepts, Creating, Saving and Editing a Workbook, Inserting, Deleting Work Sheets, entering data in a cell / formula Copying and Moving from selected cells, handling operators in Formulae, Functions: Mathematical, Logical, statistical, text, financial, Date and Time functions, Using Function Wizard.

Formatting a Worksheet: Formatting Cells – changing data alignment, changing date, number, character or currency format, changing font, adding borders and colors, Printing worksheets, Charts and Graphs – Creating, Previewing, Modifying Charts.

Integrating word processor, spread sheets, web pages.

6. Presentation Package

05 Hrs.

Creating, Opening and Saving Presentations, Creating the Look of Your Presentation, Working in Different Views, Working with Slides, Adding and Formatting Text, Formatting Paragraphs, Checking Spelling and Correcting Typing Mistakes, Making Notes Pages and Handouts, Drawing and Working with Objects, Adding Clip Art and other pictures, Designing Slide Shows, Running and Controlling a Slide Show, Printing Presentations.

7. Data Base Operations

13 Hrs.

Data Manipulation-Concept: Database, Relational Database, Integrity. Operations: Creating, dropping, manipulating table structure. Manipulation of Data: Query, Data Entry Form, Reports.

8. Information Technology and Society

04 Hrs.

Indian IT Act, Intellectual Property Rights – issues. Application of information Technology in Railways, Airlines, Banking, Insurance, Inventory Control, Financial systems, Hotel management, Education, Video games, Telephone exchanges, Mobile phones, Information kiosks, special effects in Movies.



RECOMMENDED BOOKS

MAIN READING

P.K. Sinha and P. Sinha, "Foundations of Computing", BPB Publication, 2008. Sagman S, "MS Office for Windows XP", Pearson Education, 2007. ITL Educational Society, "Introduction to IT", Pearson Education, 2009. Miller M, "Absolute Beginners Guide to Computer Basics", Pearson Education, 2009.

SUPPLEMENTARY READING

Turban, Mclean and Wetherbe, "Information Technology and Management" John Wiely & Sons.

Mansfield Ron, "Working in Microsoft Office", 2008, Tata McGraw-Hill Balagurusamy E, "Fundamentals of Computers", 2009, Tata McGraw-Hill

Mavis Beacon, "All-in-one MS Office" CD based views for self learning, BPB Publication, 2008

Perry G, "MS Office 2007", Pearson Education, 2008.

D'Suoza & D'souza, "Learn Computer Step by Step", Pearson Education, 2006.

Kulkarni, "IT Strategy for Business", Oxford University Press

Refer: Open Office/ MS Office Environment for practice.



M1-R4 IT TOOLS AND BUSINESS SYSTEMS

Model Question Paper

NOTE:

There are **TWO PARTS** in this Module/Paper. **PART ONE** contains **FOUR** questions and **PART TWO** contains **FIVE** questions.

PART ONE is to be answered in the **TEAR-OFF ANSWER SHEET** only, attached to the question paper, as per the instructions contained therein. **PART ONE** is **NOT** to be answered in the answer book.

Maximum time allotted for **PART ONE** is **ONE HOUR**. Answer book for **PART TWO** will be supplied at the table when the answer sheet for **PART ONE** is returned. However, candidates, who complete **PART ONE** earlier than one hour, can collect the answer book for **PART TWO** immediately after handing over the answer sheet for **PART ONE**.

TOTAL TIME: 3 HOURS

TOTAL MARKS: 100 (PART ONE - 40; PART TWO - 60)

PART ONE

(Answer ALL Questions; each question carries ONE mark)

Each question below gives a multiple choices of answers. Choose the most appropriate one.

1.1 Which type of software provides additional functionality to your operating system?

System software

Operating system software

Utility software

Application software

1.2 Which of the following detects the presence or absence of a mark in a predetermined place?

Pointing stick

Bar code reader

Optical mark reader

Trackball

1.3 To create a capital letter, you must use which special key simultaneously with the letter key?

Enter

Esc

Tab

Shift

1.4 What type of software would you need to create an invitation to your birthday party?

Spreadsheet

Database

Word processing

Desktop publishing

1.5 In a word processing program, word wrap refers to:

Typing that extends beyond the right margin then automatically continues onto the next line.

Finishing a document.

Words that are unacceptable.

Words with too little space between them.

1.6 A space near the top of the spreadsheet where the formulas or other information in the active cell can be viewed is called the:

address label

title bar

entry bar

active cell

1.7 What is the binary number for the decimal number 217?

11011001

11101001

10110101

11000001

1.8 Which of the following translates a program written in a high-level language into machine code?

an assembler

a compiler

an operating system

an editor

1.9 Of the following components of a computer, which one performs computations?

output device

National arithmetic/logic unit

control unit

memory unit

Each statement below is either TRUE or FALSE. Identify and mark them accordingly in the answer book.

- 2.1 The speed of a cpu is measured by the amount of time it takes to execute one machine cycle.
- 2.2 You can embed sounds, video clips, and animations into your word-processed document.
- 2.3 ROM doesn't lose data when you switch the computer off.
- 2.4 Operating systems are software systems that help make it more convenient to use computers and manage the transitions between multiple jobs.
- 2.5 In a computer, data is represented electronically by pulses of electricity.
- 2.6 The computer uses decimal number system for all computations
- 2.7 Hexadecimal number system is a compact representation of the binary number system.
- 2.8 The ASCII code for upper case and lower case alphabets is the same.
- 2.9 Microsoft Windows is a word processing system.
- 2.10 Computer memory is usually organized in bytes.

Match words and phrases in column X with the nearest in meaning in column Y.

	X	Υ
3.1	software	a) transforming data into information
3.2	instructions	 b) data that has been organized or presented in a meaningful fashion
3.3	operating system	c)any part of the computer that you can physically touch
3.4	processing	d)a set of computer programs that enables hardware to perform different tasks
3.5	information	e)the most common type of system software, it controls the way in which the computer system functions
3.6	data	f)the main circuit board in the system unit
3.7	Memory	g) the representation of a fact or idea (unprocessed information)
3.8	system software	h)holds instructions or data that the CPU processes
3.9	storage	i)processed data or information
3.10	motherboard	j)data or information that can be accessed again k)the set of programs that enables computer hardware devices and application software to work together l)steps and tasks necessary to process data into usable
	राहर प्राप्त	information

Fill in the blanks in 4.1 to 4.10 below, by choosing appropriate words and phrases given in the list below:

(a) Read	(b) magneto-optical	(c) Attachment	(d) Thesaurus	(e) backup
(f) Operating	(g) Microprocessor	(h) Netiquette	(i) Assembler	(j) algorithm
system	may be made for any of Proposition	The state of the s	17	

4.1	A storage device that uses a combination of magnetic and optical (laser)
	technologies is a storage device.
4.2	A(n) is the CPU of a computer.
4.3	A(n) is a program that converts an assembly language program to a
	machine language program.
4.4	The operation that takes data out of a specific memory location is the
	operation.
4.5	is an electronic document such as a Word file that is sent along with
	an email message
4.6	is a part of your Word Processor that will give you a list of antonyms or
	synonyms for chosen words
4.7	A is a copy of one or more files created as an alternate in case the
	original data is lost or becomes unusable.
4.8	involves respecting others' privacy and not doing anything online
	that will annoy or frustrate other people.
4.9	is the software that communicates with computer hardware on the most
	basic level.

is a set of instructions, sometimes called a procedure or a function, 4.10 that is used to perform a certain task on a computer. **PART TWO** (Answer ANY FOUR questions) 5. a. Differentiate between (i) Control Unit and Arithmetic Logic Unit (ALU) (ii) Volatile Storage and Non volatile Storage (iii) System Software and Application Software Impact and non impact printer b. What are the components of Central Processing Unit? What are their functions? (8+7)6. a. What are the principal functions of an Operating System? What is a multitasking operating system b. Give the differences between compiler and interpreter? As working with Linux OS all files and directories have security permissions; what are those and how chmod command helps in operating all those permissions? (5+5+5)7. What is a template and what are the advantages and disadvantages of using one? What is mail merge? Explain the steps to mail merge two documents using MS-WORD? c. What is the role of "Control Panel" in Windows? (5+5+5)8. What are the main functions of Database Management System (DBMS)? How will you differentiate it from File Management System? Why is data validation necessary? What are the different types of data validation checks that are kept in a programme? Define the meaning of Data Structures. (5+5+5)9. a. Explain about Animating Text and Objects on the Slides of your Presentation. b. What is the difference between relative and absolute references? What is the purpose of Presentation Software in edutainment? Explain the features

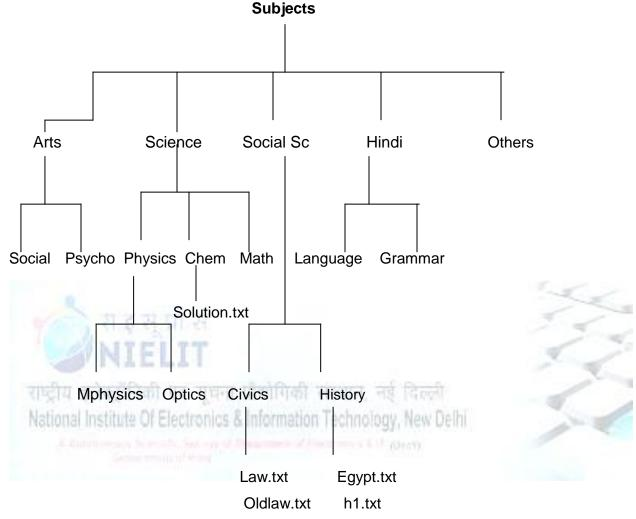
provided by Power Point softwares of embedding video and animations.

(5+5+5)

M1-R4: IT TOOLS AND BUSINESS SYSTEMS

Assignment 1.

In a library, librarian has to maintain various books. He has made various categories according to the subject. The tree structure for the various directories are shown below



Create the above structure using DOS Commands.

Using the above tree structure do the following

Imagine you are in psycho directory and from this location copy all files of Civics directory to the Others directory.

List all the files of civics directory using the same location.

Copy all the directories and subdirectories of SocialSc to others.

Assignment 2.

Imagine you are in the 'others' directory. From this location give the DOS commands for the following

Display all the files of civics directory

Delete the files from the mphysics physics

Display all the files, which have extension of 'txt' under the 'math' directory.

Copy the directory 'optics' under the 'mphysics' directory.

Assignment 3.

Create the following folders under the specified locations using windows.

D1 on desktop

R1 on the c: i.e. root

D2 on desktop

R2 on the c:

Do the following:

Create a folder D1-1 under the D1 folder

Create a folder D2-1 under the D2 folder

Copy this D2-1 folder and paste it under R1 folder.

Delete the folder D2-1 from R1 folder

Create the folder R1-1 under R1 folder

Copy R1-1 folder under the R2 folder

Rename folder R1-1 under R2 folder as 'subfolder of R2'

From the c: copy all files to folder R2

Delete all the files from the folder R2

Recover all the deleted files

Assignment 4.

Do the following

Interchange the functions of left and right mouse buttons.

Change the wallpaper of your computer and set it to a paint brush file made by you.

Change the screen saver of your computer and change it to 'marquee', set your name as the text and wait time should be 2 minutes.

Assignment 5.

Do the following settings

Display pointer trails

Change the normal pointer of a mouse to another pointer

Set the date advanced by 2 months

Reset the system date & time

Set the system time late by 2 hrs: 40 minutes.

Assignment 6.

Create a document in Word on a topic of your choice. Format the document with various fonts (minimum 12, maximum 15) and margins (minimum 2, maximum 4). The document should include

A bulleted or numbered list

A table containing name, address, basic pay, department as column heading

A picture of lion using clip art gallery

An example of word art

A header with student name & date

A footer with pagination

Assignment 7.

Create a document with the text given below and save it as First.Doc

A Read only Memory is a memory unit that performs the read operation only, it does not have a write capability. This implies that binary information stored in a ROM is made permanent during the hardware production of the unit and cannot be altered by writing different words into it. Whereas a RAM is a general-purpose device whose contents can be altered during the computational process, a ROM is restricted to reading words that are permanently stored with in the unit. The binary information to be stored, specified by the designer, is then embedded in the unit to form the required interconnection pattern.

Do the following

Count the occurrences of the word "ROM" in the above document. Replace ROM with Read Only Memory in the entire document Underline the text Read Only Memory

Make an auto correct entry for ROM and it should be replaced by Read Only Memory

Assignment 8.

Use first.doc to perform the following operations

Make the first line of document bold
Make the second line italic
Underline the third line
Align the fourth line to center
Make the font color of first line as red
Change the font style of fifth line to Arial
Change the second line to 18 points
Insert the date & time at the start of document

Assignment 9.

Use the document earlier saved and perform the page setting as follows

Top Margin

1.3"

Bottom margin	1.4"
Left margin	1.30"
Right margin	1.30"
Gutter margin	1.2"
Header	0.7"
Footer	0.7"
Paper size	executive
Orientation	landscape

Assignment 10.

Insert a table. The table should have 5 columns. The auto behavior should be 'Fixed column width'. The following report has to be created in the table.

Sr. No.	Name	Basic Pay	Designation	Department
1	Rahul Roy	10000/-	MD	Marketing
2	Ritu Garg	12000/-	AD	Sales
3	Mohit	8000/-	Manager	Sales
4	Rakesh	9000/-	Senior Manager	HR

Heading should have a font size of 18, color should be blue and font should be bold. The data should have a font size of 12, color should be Red and font should be italic Insert a new row between 3 & 4 and type the data and reorder the sr. no column.

Assignment 11.

Create a table in word as shown below

MIELLI

Roll No	Name	Marks in Physics	Marks in Chemistry	Total Marks
1	Ritu	80	70	
2	Rohit	70	80	
3	Amit	60	50	
4	Rakesh	40	60	
5	Niti	30	70	
6	Garima	80	80	

Do the following

In the total marks column, entries should be calculated using formulas and it is the sum of marks in physics and marks in chemistry.

Insert a new row at the end of the table and also find grand total using formula.

Sort the table based on total marks

The date and heading should be center aligned

Heading should be in bold and underlined

Assignment 12.

Below is given a letter and some addresses, this letter is to be sent to all these addresses, so use mail merge option to do so

Addresses are:

Amit

H No 424 sector 8D Chandigarh

Rohit

H No 444, Sector 125C Chandigarh

Jyoti

H NO 550, Sector 16A Chandigarh

The Letter is

National Institute Of Electronics & Information Technology, New Delhi

<<Name>>

<<Address>>

Dear <<Name>>

You are called for an interview on the <<Date>>at 9:00 A.M with your original documents

Yours Sincerely ABC Limited Phase –7 Mohali

Assignment 13.

Make a template for the bio-data with the following format

Bio-Data

Name Father's Name Date of Birth Age **Address Educational Qualification**

Qualification	Board	Percentage
	Qualification	Qualification Board

Work Experience:

Assignment 14.

Make a document with the following

It should have 3 pages

It should have bookmarks named book1, book2, and book3 for the respective pages.
Using go to command go to the

Page no 2

Bookmark named book3

Insert one page break on page 2 to make total no. of pages 4.

Insert page number at each page

Assignment 15.

Make an auto correct entry so that

Teh is replaced by The Nmae is replaced by Name Abouta is replaced by About a

Define a Macro 'Decorate' which makes the text bold, Red in color and italic, font size 14. Assign a shortcut key Alt + Z to this macro.

Assignment 16.

Type the following data in excel worksheet and save it as first.xls

Α	В	С	D	E
513				
501				
504				
513				
511				
516				
532				
504				
432				
501				
510				
517				
479				
494	प्रान्धः			
498				7

Do the following

Highlight column A and copy it to column C
Sort the data in column C in ascending order
What is the lowest number in the list (use a function)
Copy the data in column A to column E and sort it in descending order
What is the highest number in the list (use a function)
How many numbers in this list are bigger than 500 (use a database function)
How many numbers in column A are between 520 and 540 inclusive
(use a database function)

Assignment 17.

Type the following data in excel worksheet and save it as second.xls.

А	В	С	D
People per physician	Life Expectancy		
X	Υ	X * Y	

370	70.5	
6166	53.5	
684	65	
449	76.5	
643	70	
1551	71	
616	60.5	
403	51.5	

Do the following

Complete column C for finding product x * y
Find sum of x column at the end of data
Find sum of y column at the end of data
Find sum of x * y column at the end of data
Find sum of x^2
Find sum of y^2

Assignment 18.

Enter the following data and save it in grade .xls

Name	Marks1	Marks2	Marks3	Total	Percentage	Grade
Amit	80	70	80	ecnnology	New Deini	
Renu	70	60	90		1802	
Rajeev	60	50	80			
Manish	50	30	90			
Sanjeev	40	40	80			
Anita	70	70	90			

Do the following

Compute the total marks and percentage of each student by entering appropriate formula.

Compute the grades based on following criteria

If percentage >= 90 then grade = A

If percentage >= 80 and <90 then grade = B

If percentage >= 70 and <80 then grade = C

If percentage >= 60 and <70 then grade = D

If percentage < 60 then grade = E

Assignment 19.

Using grade.xls to perform the following formatting operations

Draw a border around the worksheet Change the font size of heading to 14 points and underline it and hide column c Increase the width of column A to 15 characters Right Align the values in column B, C, F

Assignment 20.

A university maintains a year wise result for four courses and then generates an average report as given below

Sr no.	Year	Course1	Course2	Course3	Course4	Average
1	2002	356	300	300	400	
2	2003	200	400	200	450	
3	2004	256	500	400	600	5.5
4	2005	400	600	500	550	-
5	2006	456	450	550	450	
6	Total	. 1		2.5		-

Complete the report to calculate the course wise average in row 6 Provide formula to calculate year wise average in column G Generate a column chart to compare data

Assignment 21.

A person wants to start a business and he has four schemes to invest money according to profit and years. Find out which scheme is the most profitable.

Investment Amount	Percentage for Profit	No of years
20000	10%	6 years
40000	20%	5 years
14000	30%	4 years
12000	15%	5 years

Assignment 22.

A company records the details of total sales (in Rs.) sector wise and month wise in the following format

	Jan	Feb	March	April
Sector 30	12000	17000	14000	15000
Sector 22	14000	18000	15000	16000
Sector 23	15000	19000	16000	17000
Sector 15	16000	12000	17000	18000

Enter the data in a worksheet and save it as sector.xls
Using appropriate formula, calculate total sale for each sector
Create a 3-D column chart to show sector wise data for all four months
Create a 3-D pie chart to show sales in Jan in all sectors

Assignment 23.

Type the following data and save it in employee.xls

Name	Department	Designation	Salary	Address
Anju	TRG	MD	100000	CHD
Amit	TRG	AD 150 AD	200000	MOHALI
Renu	BILL CITOTICS &	MD allon egn	300000	CHD
Anita	BILL	AD	20000	MOHALI
Shivani	S/W	MD	10000	CHD

Do the following

Count the total no. of employees department wise
List the name of employees whose designation is 'MD'
List the name and department of employees whose address is Chandigarh
List the name of employees whose salary is greater than 5000
List the Address of employees whose department is 'TRG'

Assignment 24.

Using above sheet do the following

Count the total no. of employees who have salary greater than 10000 Count the total no. of employees who are 'MD'

Find the maximum salary department wise Find the minimum salary designation wise Count the employees for each designation for each department

Assignment 25.

Create a table with the following field names in MS-Access

Name of field	Data type
Book_name	Varchar
Purchase_date	Date
Price	Numeric
Author_name	Varchar

Do the following

Enter 5 records in the table using forms
Display list of books in alphabetical order using reports
Display list of books in ascending order of price



M2-R4: INTERNET TECHNOLOGY AND WEB DESIGN

Objective of the Course

The aim of this course is to provide you the conceptual and technological developments in the field of Internet and web designing with the emphasis on comprehensive knowledge of Internet, its applications and the TCP/IP protocols widely deployed to provide Internet connective worldwide. The World Wide Web with its widespread usefulness has become an integral part of the Internet. Therefore, this course also puts emphasis on basic concepts of web design.

At the end of the course the students will be able to: -

Review the current topics in Web & Internet technologies.

Describe the basic concepts for network implementation.

Learn the basic working scheme of the Internet and World Wide Web.

Understand fundamental tools and technologies for web design.

Comprehend the technologies for Hypertext Mark-up Language (HTML).

Specify design rules in constructing web pages and sites.

Effectively deal with programming issues relating to VB Script, JavaScript, Java, ASP, Front Page and Flash.

Figure out the various security hazards on the Internet and need of security measures.

Outline of Course

S. No.	Topic	Minimum number of hours
1.	Introduction to Internet	02
2.	TCP/IP – Internet Technology and Protocol	03
3.	Internet Connectivity	03
3. 4.	Internet Network	04
5.	Services on Internet (Definition and Functions)	04
6.	Electronic Mail	07
7.	Current Trends on Internet	03
8.	Web Publishing and Browsing	10
9.	HTML Programming Basics	12
10.	Interactivity Tools	08
11.	Internet Security Management Concepts, Information Privacy and Copyright Issues	04
	Lectures	= 60
	Practical/tutorials	= 60
	Total	= 120

Detailed Syllabus

1. Introduction to Internet

02 Hrs.

Internet, Growth of Internet, Owners of the Internet, Anatomy of Internet, ARPANET and Internet history of the World Wide Web, basic Internet Terminology, Net etiquette. Internet Applications – Commerce on the Internet, Governance on the Internet, Impact of Internet on Society – Crime on/through the Internet.

2. TCP/IP - Internet Technology and Protocol

03 Hrs.

Packet switching technology, Internet Protocols: TCP/IP, Router, Internet Addressing Scheme: Machine Addressing (IP address), E-mail Addresses, Resources Addresses

3. Internet Connectivity

03 Hrs.

Connectivity types: level one, level two and level three connectivity, Setting up a connection: hardware requirement, selection of a modem, software requirement, modem configuration, Internet accounts by ISP: Telephone line options, Protocol options, Service options, Telephone line options – Dialup connections through the telephone system, dedicated connections through the telephone system, ISDN, Protocol options – Shell, SLIP, PPP, Service options – E-mail, WWW, News Firewall etc.

4. Internet Network 04 Hrs.

Network definition, Common terminologies: LAN, WAN, Node, Host, Workstation, bandwidth, Interoperability, Network administrator, network security, Network Components: Severs, Clients, Communication Media, Types of network: Peer to Peer, Clients Server, Addressing in Internet: DNS, Domain Name and their organization, understanding the Internet Protocol Address. Network topologies: Bust, star and ring, Ethernet, FDDI, ATM and Intranet.

5. Services on Internet (Definition and Functions)

04 Hrs.

E-mail, WWW, Telnet, FTP, IRC and Search Engine

6. Electronic Mail Of Electronics & Information Technology, New Delhi

07 Hrs

Email Networks and Servers, Email protocols –SMTP, POP3, IMAp4, MIME6, Structure of an Email – Email Address, Email Header, Body and Attachments, Email Clients: Netscape mail Clients, Outlook Express, Web based E-mail. Email encryption- Address Book, Signature File.

7. Current Trends on Internet

03 Hrs.

Languages, Internet Phone, Internet Video, collaborative computing, e-commerce.

8. Web Publishing and Browsing

10 Hrs.

Overview, SGML, Web hosting, HTML. CGL, Documents Interchange Standards, Components of Web Publishing, Document management, Web Page Design Consideration and Principles, **Search and Meta Search Engines**, WWW, Browser, HTTP, Publishing Tools

9. HTML Programming Basics

12 Hrs.

HTML page structure, HTML Text, HTML links, HTML document tables, HTML Frames, HTML Images, multimedia

10. Interactivity Tools

08 Hrs.

ASP, VB Script, JAVA Script, JAVA and Front Page, Flash

11. Internet Security Management Concepts, Information Privacy and Copyright Issues
04 Hrs.

Overview of Internet Security, Firewalls, Internet Security, Management Concepts and Information Privacy and Copyright Issues, basics of asymmetric cryptosystems.



RECOMMENDED BOOKS

MAIN READING

Greenlaw R and Hepp E "Fundamentals of Internet and www" 2nd EL, Tata McGrawHill,2007.

Ivan Bayross, "HTML, DHTML, JavaScript, Perl CGI", 3rd Edition, BPB Publications. D. Comer, "The Internet Book", Pearson Education, 2009.

SUPPLEMENTARY READING

M. L. Young,"The Complete reference to Internet", Tata McGraw Hill, 2007. Godbole AS & Kahate A, "Web Technologies", Tata McGrawHill,2008. Jackson, "Web Technologies", Pearson Education, 2008. B. Patel & Lal B. Barik, "Internet & Web Technology ", Acme Learning Publishers Leon and Leon, "Internet for Everyone", Vikas Publishing House.



M2-R4: INTERNET TECHNOLOGY AND WEB DESIGN

Model Question Paper

NOTE:

There are **TWO PARTS** in this Module/Paper. **PART ONE** contains **FOUR** questions and **PART TWO** contains **FIVE** questions.

PART ONE is to be answered in the **TEAR-OFF ANSWER SHEET** only, attached to the question paper, as per the instructions contained therein. **PART ONE** is **NOT** to be answered in the answer book.

Maximum time allotted for **PART ONE** is **ONE HOUR**. Answer book for **PART TWO** will be supplied at the table when the answer sheet for **PART ONE** is returned. However, candidates, who complete **PART ONE** earlier than one hour, can collect the answer book for **PART TWO** immediately after handing over the answer sheet for **PART ONE**.

TOTAL TIME: 3 HOURS TOTAL MARKS: 100 (PART ONE: 40; PART TWO: 60)

PART ONE

(Answer all the questions; each question carries ONE mark)

Each question below gives a multiple choices of answers. Choose the most appropriate one.

1.1. Which type of network is most likely confined to a building or a campus

Local area

Metropolitan area

Wide area

Departmental Departmental Technology New Delhi

1.2. Which programming language always makes platforms-independent application

Java

Visual basic

C++

С

1.3. Which best describes support over serial line communication under the TCP/IP Protocol .

SLIP

PPP

Both A,B

None

1.4. If a group of network computers connect to a central hub the network has what type of Physical Topology

Ring

Star

Bus

None

1.5. If a group of computer connected to a central concentrator the network has what type of logical topology?

Ring.

Sart

Bus

INone

1.6. The transport layer protocol is

ALP

PPX

TCP

None

1.7. The UDP is part of the which protocol suite

TCP/IP

IPX/SPX

Apple Talk

NetBEUI

1.8. JDK (Java Development Kit) include .

Java

Javac

JDB

All

1.9. Buffer over flow attacks means

Collect and relay some data

Get full system access

Play and display advertisement

Slow down system

1.10. A firewall can be

A Hardware

A Software

Both software and Hardware

Network Engine

Each statement below is either TRUE or FALSE. Identify and mark them accordingly in the answer book.

- 2.1. The Word Wide Web is a very large set of interlinked hypertext documents accessed viahe Internet.
- 2.2. World Wide Web is synonymous with Internet.
- 2.3. Packet switching is a network communications method that does not groups all Transmitted data, irrespective of content, type, or structure into suitably-sized blocks, called packets
- 2.4. The ARPANET computer network made a large contribution to the development of the e-mail.

- 2.5. SMTP is the push protocol that can not pull information from a remote server on demand.
- 2.6. Disaster recovery is the recovery of documents in case of destruction from fires, floods earthquake etc.
- 2.7. Streams can not controlled the flow of data from one source to another
- 2.8. The TCP/IP is slower then NetBEUI
- 2.9. A user level access is less secure then share level access
- 2.10. The ability of the new object to implement the base functionality of the parent object in new way is called inheritance

Match words and phrases in column X with the nearest in meaning in column Y.

- 3.1 server would constantly send new data to the client through the initial connection, that remains open
- a) Spoofing
- 3.2 A kind of forgery, mail assume to be send from know person but actually they are not
- b) SGML
- 3.3 It is an application-layer Internet standard protocol used by local e-mail clients to retrieve email from a remote server over a TCP/IP connection
- c) Drug trafficking

d) Web server push

- 3.4 It is an ISO Standard metalanguage in which one can define markup languages for documents ..
 - .. h e) Web designing
- 3.5 The ability of a system or product to work with other system or product without much efforts
- f) Thread
- 3.6 Encoding data to make them unintelligible to unauthorized persons
- g) Interoperability
- 3.7 use of Internet to sell their illegal substances through encrypted e-mail and other Internet Technology
- h) Class Diagram
- 3.8 Skill of designing hypertext presentation of Content delivered to end user
- i) Scope
- 3.9 It can be divided into linear and non linear technique categories
- j) POP3
- 3.10 A single path of execution that is a sub process of j) the main process
 - k) Encryptionl) Multimedia

m) nesting

Fill in the blanks in 4.1 to 4.10 below, by choosing appropriate words and phrases given in the list below:

(a) Cache	(b) URL	(c) Cyberterrorism	(d) metadata, integration
(e) IMAP4	(f) enterprise data modeling outer jain	(gHeader,Body	(h) CASCADE
(i) Interleaved main memory	(j) Virtual memory	(k) bus	(I) website

(m)	Applet				
4.1	•	page on the World Wide W	eb normally begins	by ty	ping the
		o a Web browser.			
4.2.		may need not to be re-obta			
4.3		ers the recently obmail message consist of two			
4.3	. The internet e-n	naii message consist or tv	vo major section mat	ai E	and
4.4	is one	e of the two most prevalent	protocol for e-mail re	trieval	.
4.5		f terrorism committed throu	•		
4.6		are the part of the			
4.7		n of information about a par	•		
4.8.	A class that has instances is cal	s no direct instances, but wh led a	nose descendants ma	ay hav	e direct
4.9	. Java communica	ate with the web page throug	h a special tag called		
4.1	0. In topo	logy all device connect to a	common shared cab	ole.	
		DADT TA	V.O.		
		PART TW	_		
		(Answer any FOUF	R questions)		
5.					
٥.	What was the varie	ous firewall technique. (6)			
		oility and how product or sy	stem achieve interop	erabili	ty?
	Explain the advanta	ages of Peer to Peer (P2P)) network?		2 3
	जा ह ज	प्रो अं			(6+5+4)
6.	NAME AND ADDRESS OF THE PARTY.	OLID LDDD			7
	The second secon	nce between SLIP and PPP			7
	Evoloin EDDI	nce between router, repeate			1
	Explain 1 DDI.	एव सूचना प्रौद्योगिकी संस्थ	गन, नह दिल्ला		(6+5+4)
7.	National Institute Of I	Electronics & Information Tec	haniony New Delhi		(01014)
•		us network topologies expla			1
	What is Net etiquet		Charle		
					(10+5)
8.					
	-	rstand with e-commerce exp	plain with example (8)	
	Define document m	nanagement			(0.7)
					(8+7)
9.					
٠.	Explain Web templ	ate system			
	•	web? what is the contribut	tion of java to the wor	ld wid	le web.
		t the various type of tokens	-		
		• •	• • •		
					(4+6+5)

M2-R4: INTERNET TECHNOLOGY AND WEB DESIGN

Assignment 1.

Internet Surfing

Open the website of Yahoo! with the help of Internet Explorer or Netscape Browser

Check the properties of your browser.

Change the Home Page of your browser.

Check the History and clear the history.

Create a Bookmark.

Assignment 2.

Email

Create your email account on any of the familiar email services like hotmail, yahoo, rediffmail etc.

Compose and send an email to a friend.

Get the email addresses of five of your classmates. Add them to the address book of your email program. Send them each an email.

Receive an email from a friend.

Attach a document to the email.

Retrieve an attachment from an email received.

Assignment 3.

Search Engines

Open the search engines google and search for 'Doeacc'

Check the Advanced Search Options of Google.

Open the search engines Yahoo and search for 'Indian Railway'

Assignment 4.

Web Chart and Usenet

Start Netscape and select Communicator, Messenger from the menu. Try various ways of driving Usenet News via Netscape Messenger. Look at some serious news group and set-up chat session.

Open Windows Messenger and create a chat session with your friend

Assignment 5.

Web Page Development -HTML

Create a basic web page using Netscape Composer. The topic of the web page is up to you (within acceptable use).

Create a web page containing information about you, your family and friends.

Enter a suitable title for your page. Add some sub-titles for different sections of your text. For example, you could have a subheading for where you live, your family, your interests etc.

Format the text of your web page in different Font, Alignment styles. Move the cursor to a sub-title and set it to Heading2.

Experiment with the different heading styles to see what each one does .Which of these styles do you think is useful? Which are less useful? Why?

Experiment with the font size, color, style (bold, italic, underline, etc.) and alignment (left, center, right or indented.

See the HTML that is generated by Browser by selecting View Page source.

Add a picture to your web page. You have scanned in, or one taken with a digital camera. Alternatively, you can use a picture from another web page. Remember that if you put pictures that you did not take on your web page, you must check for copyright permission first.

Experiment with different sizes of picture and different locations within your web page. Also, experiment with different alignment and text wrappings. One minor problem with Netscape Composer is that it does not give proper WYSIWYG for pictures with text wrap. You will have to save your page and view it in the browser to see exactly what the layout will be.

Your HTML documents should have the following characteristics: -

Use of paragraphs.

Use of 1 or more levels of section headers.

Use of highlighting (bold, italics, etc.)

Use of lists.

Use of internal links (to other parts of your document) commonly used for a document table of contents.

Use of links to graphic images and alternate text, in case the image could not be found or is not loaded (alternatively).

By using the above items one should be able to create his/her own home page.

Assignment 6.

Create a document with two links to an external document. The first link should lead to the beginning of the external document. The second link should lead to a particular section in the external document.

In the external document specify a link that will lead to a particular section within it.

Text Content:

Welcome to our homepage

This page has links to the website of ABC Lever Inc.

For further information click on any of the following:

About ABC Lever Inc.
Contact Information

Content of Linked pages is

Contact us

ABC Lever Inc. is a conglomerate that has interests ranging from bodycare products to toilet soaps.

A couple of years ago we entered the frozen Food industry through mergers and

Acquisitions.

Last year we started our plant to manufacture salt and this year it is wheat flour.

Our current turnover is about Rs. 7500 cr and by the next decade we are looking at a target of 15000 cr.

Contact Us

You can contact us at the following address:-

ABC Lever Inc. 101 Maker Chambers III, Nariman Point, Mumbai-21 Tel. 2102011

You can also email us at customersservices@abclever.com

ट्रीय इलेक्ट्रानिकी एव सचना प्रौद्योगिकी संस्थान, नई दिल्ली

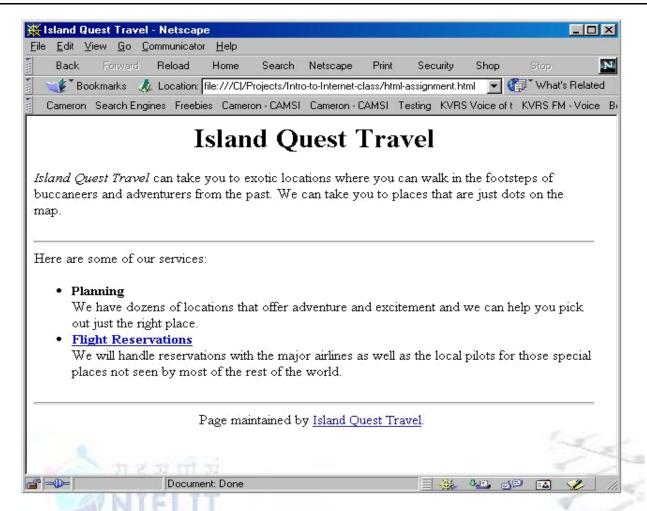
Assignment 7.

Prepare a "resume.html" that might include such information as:

distinguishing marks special interests work history education and training job objective relevant skills and experience

Assignment 8.

Create the following HTML page



The keywords for the page are travel, recreation, and flight reservations.

The description for the page is

Island Quest Travel can help you make reservations for an exotic island vacation.

The words "Flight Reservations" links to a file called reservations.html.

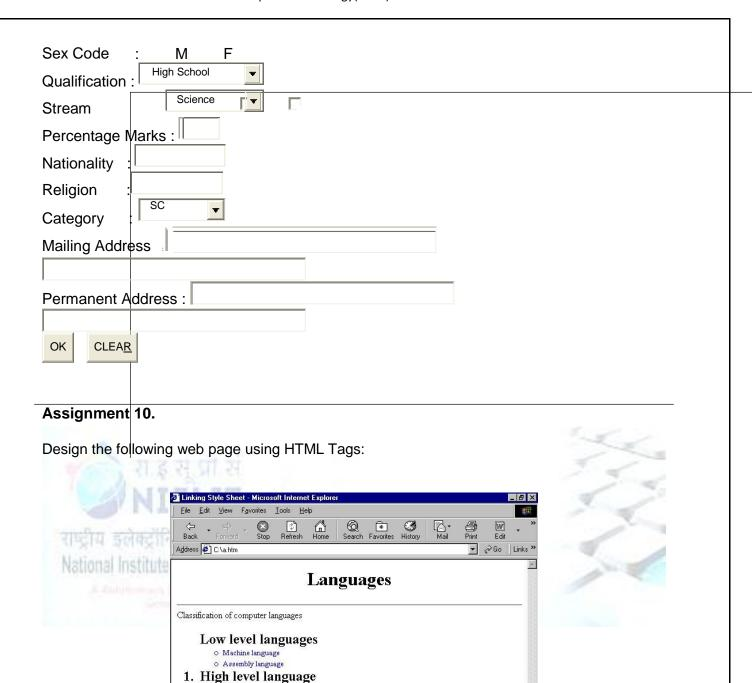
The words "Island Quest Travel" are an email link to quest@travel.com

Assignment 9.

Design the form using HTML tags.

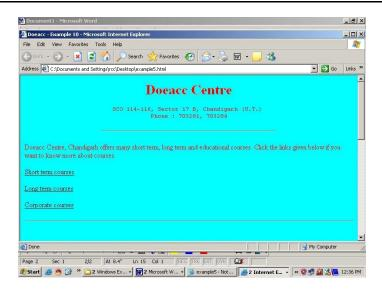
Employment Exchange				
Second Name Father's Name: Date of Birth:				

o BASIC o C o C++



My Computer

Assignment 11.



Design the above webpage in which the links for courses should be in the same page with the following details:

Short term Courses.

Doeacc Center offers following short-term courses

Use of Personal Computer

'C' Language

'C++" Language

Visual Basic

Oracle/Dev. 2000

AutoCAD

Internet and Web Designing

Long term courses of Electronics & Information Technology, New Delhi

Doeacc Center offers following long-term courses

O' Level

A' Level

B' Level

C' Level

Corporate courses

Doeacc Center offers following corporate courses

Use of Personal Computer

Courses according to their requirement

Assignment 12.

Make a table with your friend's details in it.

Column One, your friends names

Column Two, Address of your friends

Column Three, Mobile No of your friends

e) Column Four, Birth-Date of your friends

Assignment 13.

Create a 4x3 table

Within each table, place 12 images of Indian Tourist Spots, in each box

Each image link to the corresponding site of Tourist Spot

Each Image must be at least 100x100 in size

Assignment 14.

Create a page with two frames

The left frame of page contains the list of names & Images of the Indian National Hero's..

On the left frame when you click on name or image, the details will be shown on the right frame.

Assignment 15.

create a job application form

Create an area called section one and place text boxes that receives details -

Name

Age

Gender

High School

Qualifications

Create an area called section two and place text boxes that receives details -

Previous Employment

References Charles & Information Technology, New Delhi

Qualification

At the end place a submit button

Assignment 16.

National In

Take the picture of the motherboard

Place an image map on each item that is pointed out on the picture

Have them link to some information that you know about them.

There should be some sort of navigation or a back button on each page

Web Page Development – DHTML

Assignment 17.

Create a style in the <head> section

Change the lists size to h4

Change the links size to h2

Both should also have different colors

Assignment- 18.

Create a style in the <head> section

Create a list of each persons first name in the class Have each name have a different color and or size your name must be the biggest

Web Page Development - VbScript

Assignment 19.

Write VbScript code for displaying an alert dialog box with OK button, welcoming a user with a message "Welcome To my Web Site". As soon as the OK button is clicked, an image is displayed in the web browser.

Assignment 20.

Create a VbScript file that contains

a textbox to accept a string and a button.

When user clicks the button the script checks whether that string is palindrome or not

Web Page Development – JavaScript

Assignment 21.

Validate the form in assignment -9. The following validation checks are required:

First name, second name should not be left empty Percentage marks should be numeric Mailing address must contain @ symbol in it.

Assignment 22.

Create a an HTML document containing JavaScript code that

Has a button called check out

when this button is clicked on, it summons two windows

Window 1: Have a question that tells user to input value of the item

Window 2: Have a question that requests the user to input the amount of sales tax

Have a sentence that displays the cost of the item, the sales tax, and your final price.

Assignment 23.

Create a document that reads and stores cookies containing a user name and number of times, he or she has visited your website. Whenever the user visits the site, the system displays the cookies in alert dialogue box, increments the counter cookie by 1 and then resets the counter's expiration date to one year from the current date.

Assignment 24.

Create an HTML document that calculates the square feet of carpet required to carpet a room . Include three text boxes; Create one text box for width of room and another for length of the room in linear feet . Also create a text box for the cost per square feet of carpeting. When you calculate the cost, add 25% to the total number of square feet to account for the closets and other features of the room. Display the total cost *in an alert dialogue box.*

Assignment 25.

Create a an HTML document with JavaScript code that

Has three textboxes and a button

The details to be accepted using textboxes are principal, rate of interest, and duration in years.

When user clicks the Ok button a message box appears showing the simple interest of principal amount



M3-R4: PROGRAMMING AND PROBLEM SOLVING THROUGH 'C' LANGUAGE

Objective of the Course

The objectives of this course are to make the student understand programming language, programming, concepts of Loops, reading a set of Data, stepwise refinement, Functions, Control structure, Arrays. After completion of this course the student is expected to analyze the real life problem and write a program in 'C' language to solve the problem. The main emphasis of the course will be on problem solving aspect i.e. developing proper algorithms.

After completion of the course the student will be able to

Develop efficient algorithms for solving a problem.

Use the various constructs of a programming language viz. conditional, iteration and recursion.

Implement the algorithms in "C" language.

☐ Use simple data structures like arrays, stacks and linked list in solving problems. Handling File in "C".

Outline of Course

S. No.	Topic	Minimum number of hours	
1.	Introduction to Programming	04	
2.	Algorithms for Problem Solving	10	
3.	Introduction to 'C' Language	04	7
4.	Conditional Statements and Loops	07	
5.	Arrays	06	
6.	Functions	06	
7,5110	Storage Classes	ogy, New Delhi 03	
8.	Structures and Unions	06	
9.	Pointers	06	
10.	Self Referential Structures and Linked Lists	04	
11.	File Processing	04	
	Lectures Practical/tutoria		
	Total	= 120	

Detailed Syllabus

1. Introduction to Programming

04 Hrs.

The Basic Model of Computation, Algorithms, Flow-charts, Programming Languages, Compilation, Linking and Loading, Testing and Debugging, Documentation

2. Algorithms for Problem Solving

10 Hrs.

Exchanging values of two variables, summation of a set of numbers, Decimal Base to Binary Base conversion, Reversing digits of an integer, GCD (Greatest Common Division) of

two numbers, Test whether a number is prime, Organize numbers in ascending order, Find square root of a number, factorial computation, Fibonacci sequence, Evaluate 'sin x' as sum of a series, Reverse order of elements of an array, Find largest number in an array, Print elements of upper triangular matrix, multiplication of two matrices, Evaluate a Polynomial

3. Introduction to 'C' Language

04 Hrs.

Character set, Variables and Identifiers, Built-in Data Types, Variable Definition, Arithmetic operators and Expressions, Constants and Literals, Simple assignment statement, Basic input/output statement, Simple 'C' programs.

4. Conditional Statements and Loops

07 Hrs.

Decision making within a program, Conditions, Relational Operators, Logical Connectives, if statement, if-else statement, Loops: while loop, do while, for loop, Nested loops, Infinite loops, Switch statement, structured Programming.

5. Arrays 06 Hrs.

One dimensional arrays: Array manipulation; Searching, Insertion, Deletion of an element from an array; Finding the largest/smallest element in an array; Two dimensional arrays, Addition/Multiplication of two matrices, Transpose of a square matrix; Null terminated strings as array of characters, Standard library string functions

6. Functions 06 Hrs.

Top-down approach of problem solving, Modular programming and functions, Standard Library of C functions, Prototype of a function: Formal parameter list, Return Type, Function call, Block structure, Passing arguments to a Function: call by reference, call by value, Recursive Functions, arrays as function arguments.

7. Storage Classes

03 Hrs.

Scope and extent, Storage Classes in a single source file: auto, extern and static, register, Storage Classes in a multiple source files: extern and static

8. Structures and Unions

06 Hrs.

Structure variables, initialization, structure assignment, nested structure, structures and functions, structures and arrays: arrays of structures, structures containing arrays, unions

9. Pointers 06 Hrs.

Address operators, pointer type declaration, pointer assignment, pointer initialization, pointer arithmetic, functions and pointers, Arrays and Pointers, pointer arrays, pointers and structures, dynamic memory allocation.

10. Self Referential Structures and Linked Lists

04 Hrs.

Creation of a singly connected linked list, Traversing a linked list, Insertion into a linked list, Deletion from a linked list

11. File Processing

04 Hrs.

Concept of Files, File opening in various modes and closing of a file, Reading from a file, Writing onto a file

RECOMMENDED BOOKS

MAIN READING

Byron S Gottfried "Programming with C" Second edition, Tata McGrawhill, 2007 (Paper back)

R.G. Dromey, "How to solve it by Computer", Pearson Education, 2008.

Kanetkar Y, "Let us C", BPB Publications, 2007.

Hanly J R & Koffman E.B, "Problem Solving and Programm design in C", Pearson Education, 2009.

SUPPLEMENTARY READING

E. Balagurusamy, "Programming with ANSI-C", Fourth Edition, 2008, Tata McGraw Hill. Venugopal K. R and Prasad S. R, "Mastering 'C", Third Edition, 2008, Tata McGraw Hill. B.W. Kernighan & D. M. Ritchie, "The C Programming Language", Second Edition, 2001, Pearson Education

ISRD Group, "Programming and Problem Solving Using C", Tata McGraw Hill,2008. Pradip Dey, Manas Ghosh, "Programming in C", Oxford University Press, 2007.



M3-R4: PROGRAMMING AND PROBLEM SOLVING THROUGH 'C' LANGUAGE

Model Question Paper

NOTE:

There are **TWO PARTS** in this Module/Paper. **PART ONE** contains **FOUR** questions and **PART TWO** contains **FIVE** questions.

PART ONE is to be answered in the **TEAR-OFF ANSWER SHEET** only, attached to the question paper, as per the instructions contained therein. **PART ONE** is **NOT** to be answered in the answer book.

Maximum time allotted for **PART ONE** is **ONE HOUR**. Answer book for **PART TWO** will be supplied at the table when the answer sheet for **PART ONE** is returned. However, candidates, who complete **PART ONE** earlier than one hour, can collect the answer book for **PART TWO** immediately after handing over the answer sheet for **PART ONE**.

TOTAL TIME: 3 HOURS

TOTAL MARKS: 100 (PART ONE - 40; PART TWO - 60)

PART ONE

(Answer ALL Questions; each question carries ONE mark)

Each question below gives a multiple choices of answers. Choose the most appropriate one.

1.1 The programming Language C happens to be

An Assembly Level Language.

A High Level Language with some Assembly Level Language Features.

A Programming Language used only to write System Software.

A Programming Language used for developing Application Packages only.

1.2 The C declaration int I_a; implies

The variable I_a is a signed Binary Integer.

The variable I_a is an Unsigned Decimal Integer.

The variable I a is an signed Hexadecimal Integer.

The variable I_a is a signed Integer that can be expressed in any Base.

1.3 The C statement printf ("The Value =%x",62); will print

The Value= 62

The Value = 062

The Value= OX 3C

The Value= 3C

1.4 In the following C declaration

float $F_C = 12.5$;

void VF_A (int);

```
int main(); { /* begin main */
                 float F B; F C = 13.5;
              return (0); }/* end main */
             The Variable F_C is GLOBAL to both the functions main () as well as VF_A.
             The Variable F_C is LOCAL to the function main();
             The Variable F C is LOCAL to the function VF A.
             The Variable F_C is EXTERNAL.
1.5
      Consider the following C Program.
         define S 10+2
       #include <stdio.h>
       int main()
                      { /* begin main */
                          int Result = S + S;
                         printf ("\n\n Result = %d\n\n", Result ); /* Output Line #2 */
                          return (0);
                      } /* end main*/
       The Output generated by the above C Program will be
              Result = 10
             Result = 12 (1971) 4 (1971) 1771 1771 1771
             Result = 24 pronics & Information Technology, New Delhi
              Result = 20
      What will be the Output generated by the following C Program?
1.6
      #include <stdio.h>
       int main()
                      { /* begin main */
                         int I_C; float F_D, F_E;
                         I_C = 5/2; F_D = 5/2; F_E = 5/2.0;
                         printf ("\n I_C = %d F_D = %f F_E = %f \n\n", I C,F D,F E);
                          return (0);
                      } /* end main*/
             I C= 1 F D = 2.0 F E = 2.5
             I_C=2 F D = 2.0 F_E = 2.5
             I C= 2 F D = 2.5 F E = 2.0
```

```
I C= 2 F D = 2.5 F E = 2.5
```

1.7 In C Functions the actual expressions / parameters are passed on to Formal parameters using the method of :

Call by reference.
Call by Value Result.
Call by Value.
Call by Name.

1.8 Consider the following C program segment :

To manipulate a circle which of the following set of assignment statements will have to be used?

```
R_Circle.F_Radius = 10.2; R_Circle.R_Center.F_x = 2.0; R_Center.F_y=3.0; R_Circle.F_Radius = 10; R_Circle.F_x = 2.0; R_Circle.F_y=3.0; R_Circle.F_Radius = 10.2; R_Circle.R_Center.F_x = 2.0; R_Circle.R_Center.F_y=3.0; R_Circle.R_Center.F_y=3.0; R_Circle.F_Radius = 10.2; R_Circle.F_x = 2.0; R_Circle.F_y=3.0;
```

1.9 In the following C Declaration

```
#define CUI_Size 10
typedef int AI_1D_01_T [CUI_Size];
int main()
{/* begin main */
AI_1D_01_T AI_1D_A;
The variable AI_1D_A represents
```

An array of Integers of any size. An array of Integers having minimum 10 integers. An array of Integers having Maximum 10 Integers. None of the above.

1.10 Consider the following C Code

Which, among the following will it produce as output?

Each statement below is either TRUE or FALSE. Identify and mark them accordingly in the answer book

- 2.1 In C %x format can be used for Inputting signed Octal Integers (FALSE).
- 2.2 A Pointer variable content will be the Address of the variable it points to. (TRUE).
- 2.3 In C , a SINGLE scanf () can be used to read in the values of any number of predeclared variables (TRUE).
- 2.4 Arrays in C are always stored in Column Major fashion (FALSE).
- 2.5 ! operator is a BINARY Operator in C. (FALSE).
- 2.6 Recursive functions provide an elegant way of representing recurrences (TRUE).
- 2.7 Array represents a homogeneous Data Structure (TRUE).
- 2.8 A structure cannot be a member of an Union in C (FALSE).
- 2.9 In C *p++ increments the content of the location pointed to by p (TRUE).
- 2.10 A C Function can return a whole structure as it's value (TRUE).

Match words and phrases in column X with the nearest in meaning in column Y.

- 3.1 Premature exit from within a C Loop
- 3.2 Character variable will have a size of
- 3.3 A C Function that do not return a value will be having
- 3.4 A string in C is terminated by
- 3.5 To understand the Blocks of C
- 3.6 Multiway branching in C can be

- a) 1 Byte.
- b) Indentation is essential
- c) Call by Reference.
- d) To open a file for writing after discarding it's previous content
- e) An Integer type
- f) A void type

implemented 3.7 All variables declared inside a function 3.8 A Pointer Parameter in a C Function simulates 3.9 A Linked List represents 3.10 In C fopen "w" mode is used		g) h) i) j) k) n)	Opening a file in the previous con A white space of 4 Bytes A '\0' Charcter A dynamic Data Using switch —	n Read mode , retaining ntent character.		
Fill		4.1 to 4.10 below, by in the list below:	ch	oosing appropria	te words and	
(a) Di	ividing	(b) One or ZERO		(c) CPU Register	(d) extern	
(e) O	ptional	(f) Randomly		(g) At least once	(h At run time	
(i) Lin	ked List	(j) An Array		(k) Fields		
 4.1 The Operator I_Value >> 2 is equivalent to I_Value by 4. 4.2 The Declaration reg int IReg_C will allocate a for the variable IReg_C. 4.3 On executing f = ! (K >10) f will have a value 4.4 The individual Elements of any Array can be accessed 4.5 The else portion of an if else statement in c is 4.6 In C the body of do-while loop will be executed 4.7 Any variable starting with in the declaration will be treated as an External variable 4.8 In C a polynomial of the form 100 M 34 – 20M + 10 can be efficiently represented by a 4.9 The Components of a Records are termed as 4.10 In C any dynamic data structure is created 					_ for the variable eated as an External	
PART TWO (Answer ANY FOUR questions)						
Cor	nsider the followi like ARRAY or	ng C program Outline to STRUCTURE or POIN	hat ITEI	DOES NOT USE a	any Structured Data Type WHERE	
	: #include <stdio.h> #include <math.h></math.h></stdio.h>					
	/* NO OTHER LIBRARY CAN BE USED*/					
#define CI_Max 9999						

#define CI Min -9999

/* NO OTHER USER DEFINED CONSTANTS, DATA TYPES OR GLOBALS CAN BE USED*/

/* User Defined Function Prototypes. NO OTHER FUNCTIONS are used */ void VF_Read_Int (int, int, int*); /* READS and Returns an Integer through it's pointer parameter provided it lies between a specific range passed as the other two parameters . If the value read in within the happens to be OUTSIDE this range, it will continue to loop & print the message Input OUT of range ,

Give Again and wait for a proper value to be inputted by the user. */

int IF_Test_Prime (int) ; /* Used to Test MOST EFFICIENTLY whether the Integer passed as it's only parameter happens to be Prime or Not. It Returns 1 if the passed Integer is prime returns 0 if it is Non Prime. In each case , it prints an appropriate message within it */

int main ()

{//begin main int I_Value;

/* You May Employ other Simple Variables */ VF_Read_Int (CI_Max, CI_Min, &I Value);

/* Reads in an Integer Value within a Specified Range */

VF_Print_NON_Prime_Factors (I_Value);

/* Displays all the NON Prime Factors of the value I_Value*/ return(0);

}//end main

Frame the body of the function

National Ins VF_Read_Int onics & Information Technology, New Delhi

. The Function heading is as illustrated below:

void VF Read Int (int I High, int I Low, int *PI X)

/* READS and Returns an Integer through it's pointer parameter provided it lies between a specific range passed as the other two parameters. If the value read in within the happens to be OUTSIDE this range, it will continue to loop print the message {\bf Input OUT of range, Give Again and wait for a proper value to be inputted by the user. NO OTHER PARAMETER CAN BE USED. */

b. Frame the body of the function

IF Test Prime

. The Function heading is as illustrated below:

int IF_Test_Prime (int I_Num) /* Used to Test MOST EFFICIENTLY whether the Integer passed as it's only parameter happens to be prime or Not. It Returns 1 if the passed Integer is prime returns 0 if it is Non Prime. In each case, it prints an appropriate message within it */

(6+9)

Consider two integer data files F1 and F2 having following features.

Number of data values (key) in each file is unknown and the files may be of different sizes.

The values / Integer Keys in both the files F1 & F2 are Sorted in Descending Order.

Same data (key) can appear more than once in F1 or F2.

d.F1 and F2 may share common data values i.e. same key item may appear both the files .

Write a C function to merge the two files F1 and F2 to form a third file F3 having the following features.

- -Elements in F3 are sorted in ascending order.
- Duplicate entries are not permitted (i. e. ,No element appears more than once).

(15)

- 7. The following operations are defined on a sorted Doubly linked list of Integers L where elements are arranged in Descending order from left.
 - INSERT (L,X): Insert the integer X in the list L if X is not present.

DELETE (L,X): Delete the integer X from the list L (if it exists).

SHOW-MID (L): Print the n/2 th element of the list from left where n is the Number of elements in the current list and we use integer Division where 5/2 = 2

Frame C functions to implement each of the above functions INSERT (L,X), DELETE (L,X) and SHOW_MID(L)

(6+6+3)

8.

In 2 (two) dimensions, a point can be described by its two coordinates namely X & Y both of which can be real numbers. A line can be described in the following manner:

The co-ordinates of its two end points (X1, Y1) & (X2, Y2) Its gradient 'm' & intersection 'c' (in the form Y = mx + c) The length of the line is also stored along with.

Specify appropriate data types to store a point as well as a line in C.

(1+2)

Write a C function Point_to_Line (P1, P2) that will accept as parameters the coordinates of two points P1 & P2 and return a line that has the aforesaid 2 points as its end points.

(5)

A quadrilateral can be described by a sequence of 4(four) lines such that one end point of one line happens to be the starting point of the next line. Specify a suitable data structure in C to represent a quadrilateral. [2]

(2)

Write a C function that will accept a quadrilateral as a parameter and classify it whether it is a

[2+2+3=7] A Square. A Rhombus. A Rectangle.

in each case it computes the perimeter as well.

(2+2+3)

9.

Write a single Recursive C function to generate the n th Fibonacci number Fib(n) (n being a +ve non zero integer) . You cannot use any array, global variables and/or additional parameters/functions. Trace out the Call & Return sequences along with return values clearly by a schematic diagram when your function Fib(n) is invoked from main() with n=6. Also mention the TOTAL no. of times any Fib(n) is called for each value of n for invoking Fib(6) from main(), e.g. Fib(2) is called a total of 4 times etc.

(2+5+2)

What will be the value of A(1, 3) if A(m, n) happens to be defined in the following manner? Specify each computation step in detail .

$$A(0, n) = n + 1 \text{ for } n \ 0$$

 $A(m, 0) = A(m - 1, 1) \text{ for } m > 0$
 $A(m, n) = A(m - 1, A(m, n - 1)) \text{ for } m, n > 0$

(6)

M3-R4: PROGRAMMING AND PROBLEM SOLVING THROUGH 'C' LANGUAGE

Assignment 1.

Write a program to find sum of all prime numbers between 100 and 500.

Assignment 2.

Write a program to obtain sum of the first 10 terms of the following series for any positive integer value of X:

$$X + X^3 / 3! + X^5 / 5! ! + X^7 / 7! + ...$$

Assignment 3.

Write a program to reverse the digits of a given number. For example, the number 9876 should be returned as 6789.

Assignment 4.

Write a program to compute the wages of a daily laborer as per the following rules :-

Hours Worked	Rate Applicable		
Upto first 8 hrs	Rs 50/-		
For next 4 hrs	Rs 10/- per hr extra		
For next 4 hrs	Rs 20/- per hr extra		
For next 4 hrs	Rs 25/- per hr extra		
For rest	Rs 40/- per hr extra		

Accept the name of the laborer and no. of hours worked. Calculate and display the wages. The program should run for N number of laborers as specified by the user.

Assignment 5.

Write a program to input 20 arbitrary numbers in one-dimensional array. Calculate Frequency of each number. Print the number and its frequency in a tabular form.

Assignment 6.

Define 2 dimensional array a (3,3), b(3,3),sum(3,3),diff(3,3),mult(3,3). Store 9 arbitrary numbers in a(3,3) and 9 arbitrary numbers in b(3,3). Do the following:

Calculate sum of a(3,3) and b(3,3) and store in sum(3,3) where sum(i,j)=a(i,j)+b(i,j)

Calculate difference of a(3,3) and b(3,3) and store in diff(3,3) where diff(i,j)=a(i,j)-b(i,j)

Calculate product of two arrays a(3,3) and b(3,3) and store in mult(3,3) where mult(i,j)= summation of a(i,k)*b(k,j) over k where k=1 to 3.

Print the result in a tabular form

Assignment 7.

Write a function, str_search(char* s1,char* s2, int n), that takes two strings and an integer, as arguments and returns a pointer to the nth occurrence of 1st string s1 in 2nd string s2, or NULL if it is not present.

Assignment 8.

Write a C function to remove duplicates from an ordered array. For example, if input array contains 10,10,10,30,40,40,50,80,80,100 then output should be 10,30,40,50,80,100.

Assignment 9.

Apply recursive call to do the following:

Input 'n'(1-200). Calculate sum of 'n' numbers. Input 'n'(1-20). Calculate product of 'n' numbers.

Input 'n'(2-20). Print 'n' number of Fibonacci numbers. In Fibonacci sequence the sum of two successive terms gives the third term. The following are few terms of Fibonacci sequence:-

1 1 2 3 5 8 13

Assignment 10.

Write a program which will arrange the positive and negative numbers in a one-dimensional array in such a way that all positive numbers should come first and then all the negative numbers will come without changing original sequence of the numbers.

Example:

Original array contains: 10,-15,1,3,-2,0,-2,-3,2,-9

Modified array: 10,1,3,0,2,-15,-2,-2,-3,-9

Assignment 11.

Write a menu driven program to maintain a Telephone Directory having following file structure:

Name: Character type: Length =20 characters. Address: Character type: Length =40 characters. Phone: Character type: Length =12 characters.

Menu

Add record(s)

Display record(s)

Search record(s)

Modify record(s)

Delete record(s)

Backup copy of File

Exit

Type your choice= 1,2,3,4,5,6,7— ->

Assignment 12.

Write a program to extract words form any text file and store in another file. Sort the words in alphabetical order and store them in the same file. Read the sorted file and print the frequency of each word.

Assignment 13.

Write a program to remove all occurrences of word "the" and "The" from an input string. For example

Input: The Dhillon Theatre is now the Fun Republic.

Output: Dhillon atre is now Fun Republic.

Assignment 14.

Write a program to display the Following pattern called Floyed's Triangle.

3
4 5 6
7 8 9 10
11 12 13 14 15

Assignment 15.

Write a program that accepts an input integer 'n' in the range 3-9 inclusive, and display the following pattern on a cleared screen.

Sample input for n=3	Sample input for n=4
Sample output	Sample output
ational instituta of Electronics & Informati	on rechnology, Nav Deini
323	4 3 4
3212 3	43234
323	4321234
3	43234
	434
	1

Assignment 16.

Write a program to count the vowels in free text given as standard input. Read text one character at a time until you encounter end-of-data. Then print out the number of occurrences of each of these vowels.

Assignment 17.

Write a program to copy one file to another such that every word is reversed before being written to the target file. Assume the maximum size of each word is 10 characters and each word is separated either by new line(s), tab(s) or space(s). For example, if source file contains "I am an Indian", the target file should contain "I ma na naidnl".

Assignment 18.

Define a structure for an Employee having EmployeeName, EmployeeCode, BasicPay, DearnessAllowance, HRA, PF, GrossPay, NetPay Take an array of 10 Employees. Write 'C' functions to :-

Accept data for EmployeeName, EmployeeCode, BasicPay for all the employees.

Compute :-

DearnessAllowance = 50% of BasicPay

HRA = 20% of BasicPay + DearnessAllowance

PF = 12% of BasicPay + DearnessAllowance

GrossPay = BasicPay + DearnessAllowance + HRA

NetPay = GrossPay - PF

Display the name of employee who has highest GrossPay.

Compute and display average net pay.

Display list of all employees in the alphabetical order of employee name.

Assignment 19.

Write a program to convert a given decimal number to its binary equivalent and vice versa.

Assignment 20.

Input any positive integer number (n<=9999999). Convert the number into words.

Assignment 21.

Define a structure of a node of a linked list having an integer data member x. Use the above structure in (a) and write the functions for the following parts;

a function which takes a pointer to the head of linked list, which is in ascending order and an integer, x to be inserted in the linked list, as arguments. The node must be inserted in such a way that the linked list remains in ascending order after insertion.

a function which takes a pointer to the head of a linked list and an integer, x to be removed from the linked list, as arguments. If x is not found in the linked list, then it should display an appropriate message.

Assignment 22.

Write a program to replace 'a' with 'b', 'b' with 'c',...,'z' with 'a' and similarly for 'A' with 'B', 'B' with 'C', ..., 'Z' with 'A' in a file. The other characters should remain unchanged.

Assignment 23.

Write a function char* stuff(char* s1,char* s2,int sp, int rp) to stuff string s2 in string s1 at position sp, replacing rp number of characters (rp may be zero).

Assignment 24.

Write a program to display the content of a Text file which means it will behave like TYPE command of MSDOS. Suppose the name of your program file: FILETYPE.C and FILETYPE.EXE and the name of the source file is MYFILE.TXT. The following command should work: C: \PROGRAM> FILETYPE MYFILE.TXT

Assignment 25.

Write a program to input name, address and telephone number of 'n' persons (n<=20). Sort according to the name as a primary key and address as the secondary key. Print the sorted telephone directory.



M4.2-R4: INTRODUCTION TO MULTIMEDIA

Objective of the Course

This course aims to introduce the fundamental elements of multimedia. It will provide an understanding of the fundamental elements in multimedia. The emphasis will be on learning the representations, perceptions and applications of multimedia. Software skills and hands on work on digital media will also be emphasized. On completion of the subject, the students will understand the technologies behind multimedia applications and master the skills for developing multimedia projects. After successfully completing the module student should be able to:

Summarize the key concepts in current multimedia technology. Create quality multimedia software titles.

Outline of Course

S. No.	Topic		Minim	num numbe hours	er of	
1.	Introduction to Multimedia			80		
2.	Computer Fonts and Hypertext			10		
3.	Audio fundamentals and represe	ntations		10		
4.	Image Fundamentals and repres	entations		10	2	
5.	Video and Animation			10		-3
6.	6. Multimedia Authoring			12		
	Lectu	ures	=	60	4	
	Pract	tical/tutorials	no.	60	-	
राष्ट्राय	इलक्ट्रानको एव सूचना प्र Total	वा संस्थान, नइ	G=vd	120		
Nation	al Institute Of Electronics & Informa	tion Technology	New D	ethi	10.3	
	Detai	led Syllabus	harry			

1. Introduction to Multimedia

08Hrs.

What is multimedia, Components of multimedia, Web and Internet multimedia applications, Transition from conventional media to digital media.

2. Computer Fonts and Hypertext

10 Hrs.

Usage of text in Multimedia, Families and faces of fonts, outline fonts, bitmap fonts International character sets and hypertext, Digital fonts techniques.

3. Audio fundamentals and representations

10 Hrs.

Digitization of sound, frequency and bandwidth, decibel system, data rate, audio file format, Sound synthesis, MIDI, wavetable, Compression and transmission of audio on Internet, Adding sound to your multimedia project, Audio software and hardware.

4. Image fundamentals and representations

10 Hrs.

Colour Science, Colour, Colour Models, Colour palettes, Dithering, 2D Graphics, Image Compression and File Formats: GIF, JPEG, JPEG 2000, PNG, TIFF, EXIF, PS, PDF, Basic Image Processing [Can Use Photoshop], Use of image editing software, White balance correction, Dynamic range correction, Gamma correction, Photo Retouching.

5. Video and Animation

10 Hrs.

Video Basics, How Video Works, Broadcast Video Standards, Analog video, Digital video, Video Recording and Tape formats, Shooting and Editing Video (Use Adobe Premier for editing), Video Compression and File Formats. Video compression based on motion compensation, MPEG-1, MPEG-2, MPEG-4, MPEG-7, MPEG-21, Animation: Cell Animation, Computer Animation, Morphing.

6. Multimedia Authoring

12 Hrs.

Multimedia Authoring Basics, Some Authoring Tools, Macromedia Director & Flash.



Note: The aim of the syllabus is to provide orientation as regard to uses of Multimedia. Practical Assignments may be handled using Multimedia tools, such as Flash, Dreamweaver, Photoshop etc. or any other open source multimedia tools.

RECOMMENDED BOOKS

MAIN READING

Tay Vaughan, "Multimedia making it work", Tata McGraw-Hill, 2008.

Rajneesh Aggarwal & B. B Tiwari, "Multimedia Systems", Excel Publication, New Delhi, 2007.

Li & Drew, "Fundamentals of Multimedia", Pearson Education, 2009.

SUPPLEMENTARY READING

Parekh Ranjan, "Principles of Multimedia", Tata McGraw-Hill, 2007

Anirban Mukhopadhyay and Arup Chattopadhyay, "Introduction to Computer Graphics and Multimedia", Second Edition, Vikas Publishing House.



M4.2-R4: INTRODUCTION TO MULTIMEDIA

Model Question Paper

NOTE:

There are **TWO PARTS** in this Module/Paper. **PART ONE** contains **FOUR** questions and **PART TWO** contains **FIVE** questions.

PART ONE is to be answered in the **TEAR-OFF ANSWER SHEET** only, attached to the question paper, as per the instructions contained therein. **PART ONE** is **NOT** to be answered in the answer book.

Maximum time allotted for **PART ONE** is **ONE HOUR**. Answer book for **PART TWO** will be supplied at the table when the answer sheet for **PART ONE** is returned. However, candidates, who complete **PART ONE** earlier than one hour, can collect the answer book for **PART TWO** immediately after handing over the answer sheet for **PART ONE**.

TOTAL TIME: 3 HOURS

TOTAL MARKS: 100 (PART ONE - 40; PART TWO - 60)

PART ONE

(Answer ALL Questions; each question carries ONE mark)

Each question below gives a multiple choices of answers. Choose the most appropriate one.

1.1	refers to any type of application or presentation	
	than one type of media, such as text, graphics, video, animation	, and sound.
M	An executable file	
LAG	Desktop publishing	100
	Multimedia	
	Hypertext	

1.2 Which of the following is the advantage of using MIDI over digital audio?

Consistency in audio quality

Compatibility

Processor speed requirements

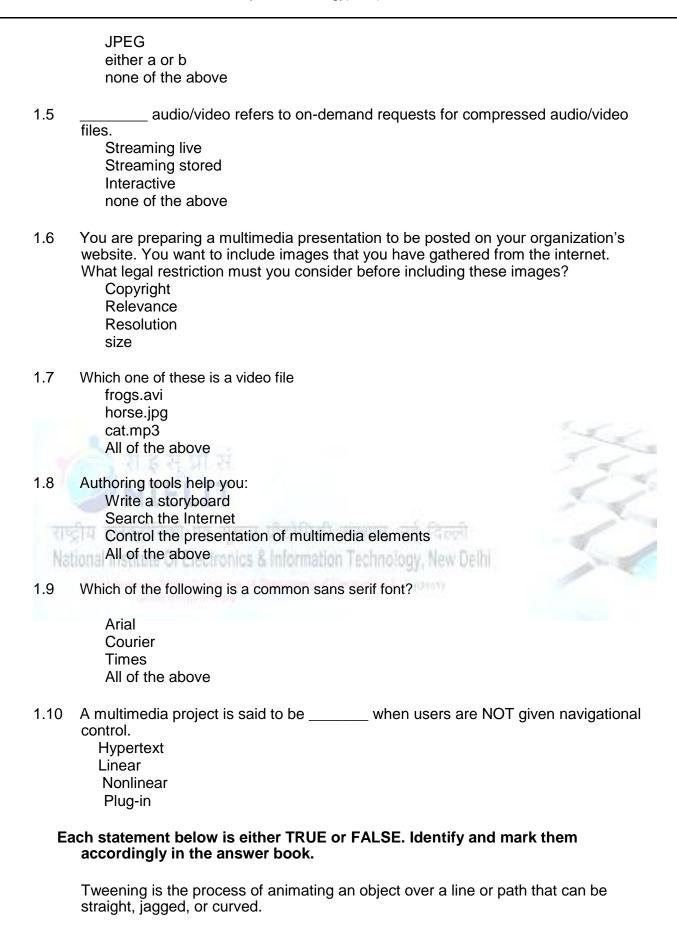
IV. File size

1.3 Hypertext is

used to link document a search engine includes sound and video requires plug-in to be view by a browser

1.4 _____ is used to compress images.

a) MPEG



MIDI (Musical Instrument Digital Interface) is used by the multimedia computer to produce the music.

Animation is used to create movements on the screen.

On the Internet, only hypertext hyperlinks are hot.

Text can be developed using authoring software

JPEG and MPEG are file compression program standards.

Scrolling text make difficult to incorporate small blocks.

Animation can be used to emphasize the three-dimensional nature of objects.

Most commonly used format for graphics is .BMP or bitmap pictures.

If the sequence and timing of these multimedia elements can be controlled by the user, then one can name it as Non-Interactive Multimedia.

Match words and phrases in column X with the nearest in meaning in column Y.

	X	Υ
3.1	dots on the screen arranged in rows.	Clip Art
3.2	The creation of motion from still pictures	ASCII
3.3	Previously drawn images that artists can legally use in their own work	Authoring Software
3.4	Computer-generated worlds that created the illusion of immersion	GUI
3.5	A motion picture compression system.	Video Conferencing
3.6	standard character set for text files	Pixels
3.7	programs used to create full, multimedia productions, such as simulations and tutorials	MPEG
3.8	A computer interface using point-and-click mouse actions	Virtual worlds
3.9 National Institu	transporting real-time voice and video over telecommunications services	Animation
3.10	is of circulating a manifestion (contrology, item c	VIIII

Fill in the blanks in 4.1 to 4.10 below, by choosing appropriate words and phrases given in the list below:

(a) Non-sequential	(b) Morphing	(c) digitized	(d) lossless	(e) RAM
(f) Virtual reality	(g) 256	(h) Resolution	(i) pixels	(j) Burning
•				

4.1	The clarity of a monitor is known as
4.2	When a program assigns 8 bits to a pixel, that pixel can display one of up to
	colors.
4.3	When sound is digitally recorded, it is said to be
4.4	When a video clip merges and transforms into another image it is known as
4.5	The process of copying files to a CD is known as
4.6	Historically, the term "hypertext" was used when textual information was linked in
	ways.
4.7	When using a(n) compression system, a file can be compressed and decompressed without loss of data.

4.8	When a digital image is currently being viewed on a computer screen, it is actively loaded into	
4.9	A simulated experience generated by computer, like visiting the surface of the sun o experiencing life inside a human blood cell, is called	r
4.10	A is a single point in a graphic image.	
	PART TWO	
	(Answer ANY FOUR questions)	
5.		
	What issues of functionality need to be provided in order to effectively use a wid variety of media in Multimedia applications? Your answer should briefly addres how such functionality can facilitated in general Multimedia applications. b. What is meant by the terms Multimedia and Hypermedia? Distinguish between these two concepts	
C	(9+6	3)
6.	Explain the use of the following hardware components in multimedia. (i) Scanner (ii) Soundcard	
	Interactivity is among the most important feature in any multimedia applications. What is interactivity and briefly explain what makes an application interactive? What key issues or problems does a multimedia system have to deal with when handling multimedia data?	
7.	(5+5+5	5)
राष्ट्र	What is the mechanism of digitized sound? How does the computer reconstruct sound wave from a sample data? What is the advantage of MIDI over digitized sound?	
Nati 8.	Explain the concept of video on multimedia. (5+5+5	5)
o.	What causes sound? How is sound recorded digitally? Why is data compression necessary for Multimedia activities? What is the distinction between lossless and lossy compression? What broad types of multimedia data are each most suited to?	
	(5+5+5	5)
9.	What are the 3 characteristics of color? What kind of color does a computer display.	
	What is animation? Explain the concept of key frames in designing animations. What are the key issues that need to be addressed for designing web based multimedia applications?	
	(5+5+5	5)

M4.2-R4: INTRODUCTION TO MULTIMEDIA

Assignment 1.

Create an application in HTML to design the following page:

DOEACC Society						
□ DOEACC Courses □ Syllabus □ Duration □ Examinations □ Minimum Qualifications □ New Batches □ Feedbacks	DOEACC Society is an autonomous body under Govt. of India					

The application should allow the user to display information that lets the students to know about :

the various DOEACC courses and the syllabus minimum qualification required contents and duration of courses examinations held.
information about new batches

The students should also be able to submit the feedback forms. Provide links to information pages. The heading should be in a larger font, bold, underline, blue color and set as a marquee appearance. Apply the following formats to the left frame:

Apply unordered list with hyperlinks

Font type: Monotype Corsiva Font Size: 18, Font Color: Red

Assignment 2.

Create an application in HTML using forms that lets the users to fill-in their personal information/resume and submit the same.

Assignment 3.

Create a simple animation (for eg: an animated face showing the movements of eyes and a smiling face) by using Macromedia Flash. Use the various Flash techniques such as:

drawing tools to represent the facial features motion guides motion and shape tweens to animate the movements of the face button symbols to start and stop animation basic action scripts to handle the events.

Assignment 4.

Using the previous exercise controls, also import a sound file to provide a musical soundtrack while the movie plays. After testing the movie, publish it for playback by others, either through a browser or directly with Flash Player.

Assignment 5.

Create a scene to show the effects of morphing by changing a running tiger into the image of a motor bike. Use different keyframes to show the image of a tiger in the first frame and a motor bike in the last frame.

Assignment 6.

Create a rolling ball using Photoshop by using the concept of layers. Place some white text on this layer at the center of the image. Sphererize the text and show the effects.

Assignment 7.

Enhance the image described above to create a bouncing ball.

ATEPTI

Assignment 8.

A mask is a special type of layer that lets you reveal selected parts of another layer, Create a mask to show the following features :

people walking around inside a house, they should be visible when they pass by a window, but invisible otherwise. Use masking techniques to create a spotlight or showing pictures behind images.

Assignment 9.

Create an application to create an animated scene where a person is being chased by some animal use the concept of layers consisting of a background image, a series of images of a running man and a series of images of a running animal. Integrate the layers to generate the effect of an animated scene.

Assignment 10.

Frames define increments on the Timeline and Keyframes are special frames to define any change in animation. Create an application to move an object eg: a shape, text or a symbol along any path created with the Flash drawing tools.

Assignment 11.

Create different layers to show the effects of morphing by changing a sapling budding into a tree. Use different keyframes to show the image of a sapling in the first frame and a tree in the last frame.

Assignment 12.

A Symbol is a graphic, button, or movie clip you create once and can use any number of times in the application. Any symbol created is automatically placed in a storage area called the library for current document. Create a symbol as a logo for your company that can be stored in a library for a Flash document as a reusable object.

Assignment 13.

Illustrate with the help of an application to create text effects with filters.

Assignment 14.

With the help of an application, list the set of actions to import images to the stage as well as to the library.

Assignment 15.

Create an application illustrating a running animal from one place to another. The image should fade away as the animal moves away from the location of sight.

specify the path of movement of animal

set the keyframes for the motion tween.

create transitions effects,

set the starting position of the object.

add multiple effects such as changing size or fading to make the object appear to grow or fade-in while it enters or fade-out and shrink as it exits.

Assignment 16.

Create an application in Flash using Text tool for creating and setting the type of text. Create a text "COMPUTER" and also draw two buttons with the functionality to grow and shrink the created text size as the user clicks the respective buttons.

Assignment 17.

A Timeline is where you control the images and sounds in the Flash documents. The Timeline is divided into frames. Create an application in Flash to demonstrate the Timeline effects for changing text, shapes and symbols.

Assignment 18.

Create an application in Photoshop to illustrate the basic Image processing techniques.

Assignment 19.

Illustrate the effect of growing and shrinking text with the help of two buttons.

Assignment 20.

Create an animated button symbol as a reusable object that can be stored in a library for a Flash document.

Assignment 21.

Illustrate the series of actions to convert an existing object such as a company picture to a symbol.

Assignment 22.

Using Shape tween, convert a square to a triangle. Use different keyframes to show the image of a square and a rectangle.

Assignment 23.

Show the effect of a flying parachute with the help of animation and motion guides.

Assignment 24.

Create an animated graphic symbol eg: an animated rollover button. Add a movie clip to be played on the button surface. Also add the timeline to show animation effects.

Assignment 25.

Illustrate with a sequence of steps publishing a movie for others to view. Publish a movie that will display on a web page.

M4.3-R4: INTRODUCTION TO ICT RESOURCES

Objective of the Course

This course has been designed to provide an introduction to Computer Hardware and Networking troubleshooting & maintenance. The student will be able to troubleshoot problems of PC and replace the defected parts of the computer. Students will understand the basic networking concepts and they will be able to establish and manage small networks.

At the end of the course students will be able to:

Assemble and disassemble a PC

Effectively use miscellaneous utilities such as: Compression, CD writing, Antivirus etc.

Establish and configure a small LAN

Perform simple network administration operation

Outline of Course

S. No.	Topic			m number o hours	
1.	PC Assembly and Operat	tion		15	
2.	Miscellaneous Utilities			15	
3.	Networking Concepts			15	-
4.	Network Administration			15	1
राष्ट्रीर	। इलेक्ट्रॉनिकी एव सूचना उ	Lectures	विद्धा	60	
Nation	al Institute Of Electronics &	Practical/Tutorials	New Delhi	60	
1101101	Automorphy in matter from my 9 In	Total	early	120	
		Detailed Syllabus			

Detailed Syllabus

1. PC Assembly and Operation

15 Hrs.

Assembly and Disassembly of PC and its various Parts, Startup Process (Booting), BIOS Setup, CMOS Setup and meaning of its various setting, Installation of Windows XP operating System, Installation of Other Software Packages such as Ms Office etc.

Operation of Printer, Installation of printer driver, Backup and Restore Operations Troubleshooting PC Problems

2. Utilities 15 Hrs.

Compression Utilities: WinZip, PKZIP, Concept of compression, Defragmenting Hard, disk using defrag, Scan Disk for checking disk space, lost files and recovery, Formatting Hard disk, Floppy Disk, Setting System Date and Time, Antivirus Package

CD Writing Sofware – Nero etc.

3. Networking Concepts

15 Hrs.

What is Networking, Local Area Networking (LANs), Metropolitan Area Network , MAN), Wide Area Network (WAN), Networking Topologies, Transmission media & method of communication, Cabling: straight through and cross over, Study of components like switches, bridges, routers, Wifi router etc., communication Protocols, TCP/IP, IP addressing, MAC address, Subnetting

4. Network Administration

15 Hrs.

Installing and configuring the network using Windows NT based System, Administration of Windows NT based network, Creation of user and groups, File Sharing, Printer Sharing



Scott and Mueller, "Upgrading and Repairing PCs", Techmedia, New Delhi Troubleshooting, Maintenance and Repairing PCs, Fifth Edition, by Stephen J. Bigelow, Tata McGraw-Hill Publishing Company Limited, New Delhi.

PC Upgrade and Maintenance Guide, 15th Edition, by Marks Minasi, BPB Publications Basic of Networking. "NIIT ", Prentice, Hall of India Private Limited.

Networking Protocols and Standards. "NIIT", Prentice, Hall of India Private Limited.

William Stallings, "Data and Computer Communication", Prentice, Hall of India Private Limited.



